

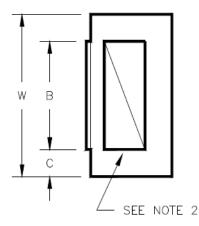
Submittal

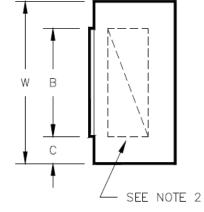
BC-TBHD-17.0

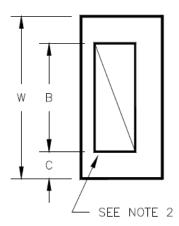
08-04-2022

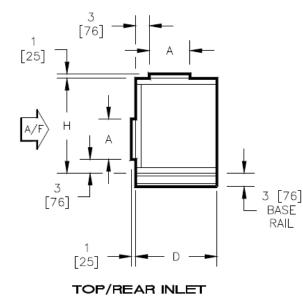
TBHD & TBVD Standard Mixing Box

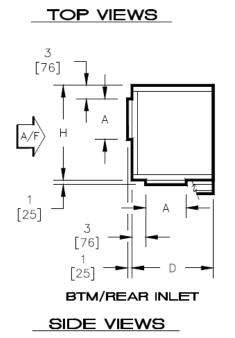
Model TBHD/TBVD Direct Drive Blower Coil Unit Standard Mixing Bow

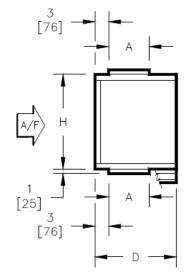












TOP/BTM INLET

DIMENSIONS

		UNIT MODEL	SIZE	н	W	А	В	С	D
Notes: 1.All dimensions are Inches [millimeters].All dimensions ±¼" [6mm].Metric values are soft conversion. 2.Damper drive rods are internal, located on both sides of unit. 3.Mixing box includes space for standard flat filter rack. 4.See drawing BC-TBHD-18.0. Base rails must be used with mixing box.		TBHD/TBHD	08	21	30	9	18	6	18
				[533]	[762]	[229]	[457]	[152]	[457]
		TBHD/TBHD	12	21	36	9	24	6	18
				[533]	[914]	[229]	[610]	[152]	[457]
		TBHD/TBHD	16	21	44	9	30	7	18
				[533]	[1118]	[229]	[762]	[178]	[457]
		TBHD	20	22-1/2	50	12	36	7	21
				[572]	[1270]	[305]	[914]	[178]	[533]
		TBHD	20	21	50	12	36	7	21
				[533]	[1270]	[305]	[914]	[178]	[533]
		TBHD/TBHD	30	30	59	12	45	7	21
				[762]	[1499]	[305]	[1143]	[178]	[533]
		TBHD/TBHD	40	30	68	15	48	10	24
				[762]	[1727]	[381]	[1219]	[254]	[610]
New	08/04/22	SP		New Release					
Revision Date	Version Date	Initiated By		Description					

All rights reserved. No part of this work may be reproduced or transmitted in any form or by any means, electronic or mechanical, including photocopying and recording, or by any information storage retrieval system without permission in writing from Titus.