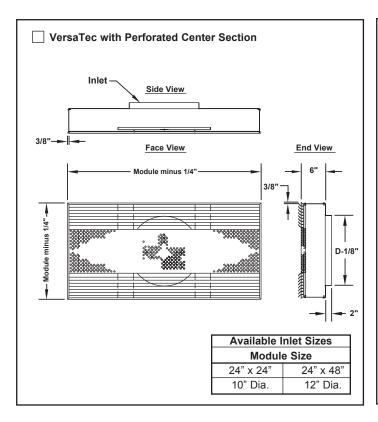


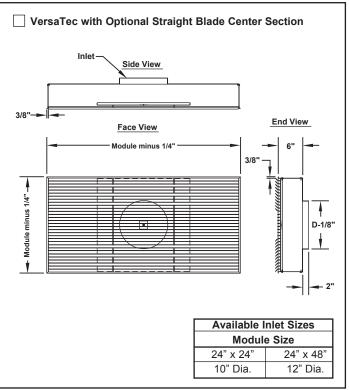
Critical Environment Diffusion Products Adjustable • High Volume • Low Velocity • Radial Air Diffusion

Model: ☐ VersaTec • Steel Backpan with Aluminum Blades

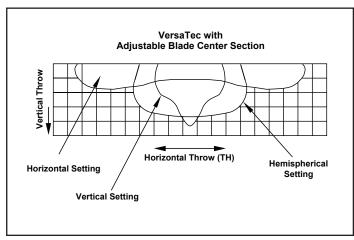
☐ VersaTec-AL • Aluminum Backpan with Aluminum Blades

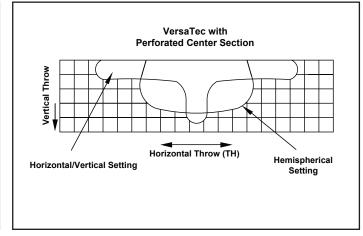
☐ VersaTec-SS • 304 Stainless Steel Backpan with Aluminum Blades



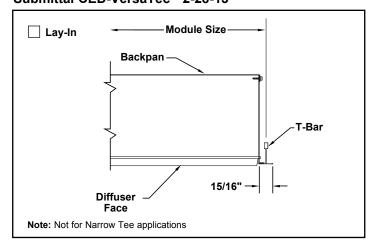


Throw Patterns • Field Adjusted To Match Job Requirements





Submittal CED-VersaTec 2-28-13



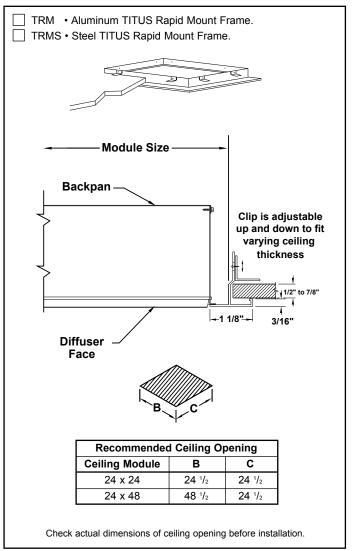
Standard Finish: For steel and aluminum products

#26 White

Standard Finish: For stainless steel products

#04 Mill

Optional Finish



General Description

- Utilizes adjustable blades for maximum free area and directional throw.
- · High air flow capacity (200-1000 CFM).
- Available in 24" x 24" and 48 " x 24" module sizes.
- · Individually adjustable louvers.
- Standard unit lays into standard T-Bar ceiling. Optional TRM/TRMS mounting frame available for surface mounting.
- 24" x 24" has 10" inlet. 48" x 24" has 12" inlet.
- Optional perforated or louvered center section.
- Internal air baffling to equalize air flow across the face of the diffuser.

