

Submittal

TBHD Dual Blower Arr. 3 w/Mixing Box & Electric Heat

5/8 [16] DIA.

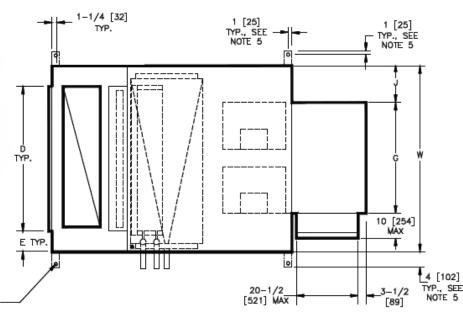
MOUNTING HOLES

TYP. (4) PLCS. SEE NOTE 5

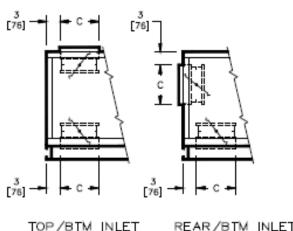
Model TBHD Direct Drive Dual Blower Coil Unit Discharge ARGT. 3 w/ Mixing Box & Blow-Thru Electric Heat

NOTES:

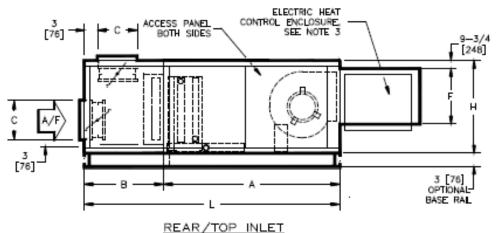
- 1.All dimensions are Inches [millimeters].All dimensions are ±1/4" [6mm]. Metric Values are soft conversion.
- 2. Right hand unit shown, left hand unit opposite. Motor/drive location may be specified Left or Right Hand. Standard control enclosure location matches motor/drive position.
- 3. Provide sufficient clearance to permit access To controls and comply with applicable codes and ordinances.
- 4.See drawing BC-TBHD-16.0 for filter rack details.
- 5.Base rail is optional on the base unit. See Drawing BC-
- TBHD-18.0. Base rails must be used With mixing box.
- 6.See coil connection details drawings for coil connection sizes and locations.



TOP VIEW



REAR/BTM INLET



SIDE VIEW

DIMENSIONS

SIZE	FAN SIZE	L	W	Н	Α	В	С	D	E	F	G	J
30	10 X 8	67	59	30	46	21	12	45	7	12	34-1/4	12-3/8
	[254 X 203]	[1702]	[1499]	[762]	[1168]	[533]	[305]	[1143]	[178]	[305]	[870]	[314]
40	10 X 8	70	68	30	46	24	15	48	10	12	34-1/4	16-7/8
	[254 X 203]	[1778]	[1727]	[762]	[1168]	[610]	[381]	[1219]	[254]	[305]	[870]	[429]

New	08/04/22	SP	New Release		
Revision Date	Version Date	Initiated By	Description		