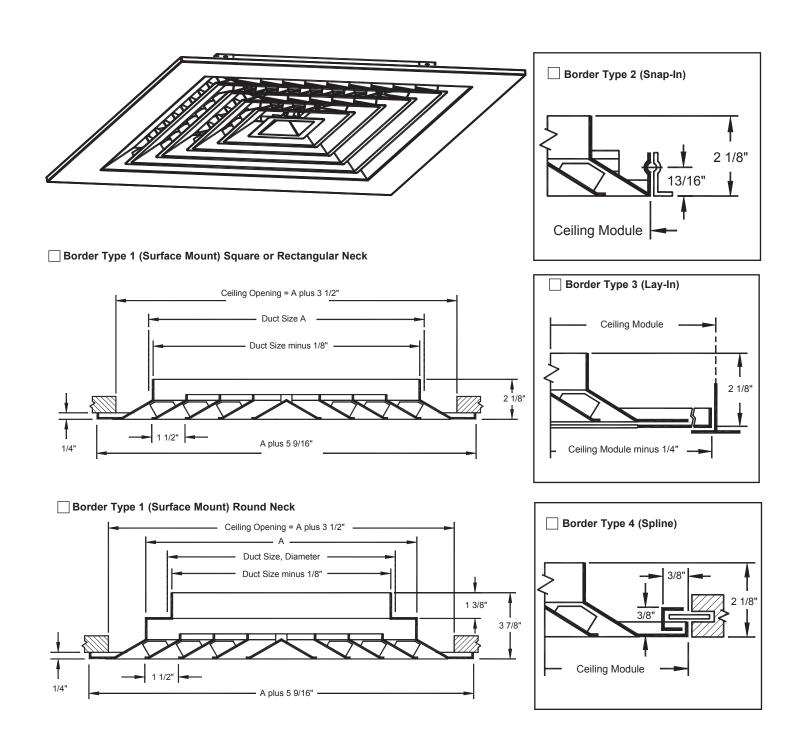
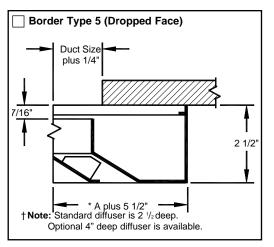
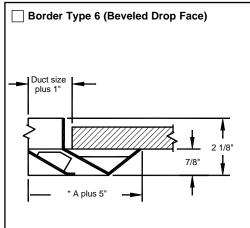
# **Square and Rectangular Ceiling Diffusers Steel • Louvered Face • Induction Vanes**

Model: TDV • Square, Rectangle or Round Neck



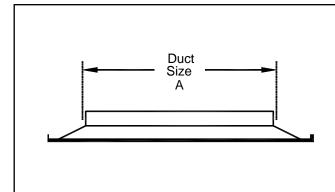
#### **Border Types, Dimensions (Continued)**





**\*Note:** Dimension A refers to either square/rectangle or round neck diffusers. See drawings below.

#### Available Duct Sizes, Square and Rectangular Necks

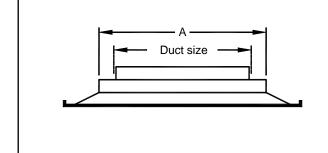


| Border Type 1, 5, 6       |                           |  |
|---------------------------|---------------------------|--|
| Minimum<br>Duct Size<br>A | Maximum<br>Duct Size<br>A |  |
| 6 x 6                     | 48 x 48                   |  |

| Border Type 2, 3, 4         |                           |                           |  |
|-----------------------------|---------------------------|---------------------------|--|
| Available<br>Module<br>Size | Minimum<br>Duct Size<br>A | Maximum<br>Duct Size<br>A |  |
| 12 x 12                     | 6 x 6                     | 9 x 9                     |  |
| 24 x 24                     | 6 x 6                     | 18 x 18                   |  |
| 48 x 24                     | 12 x 12                   | 42 x 18                   |  |

**Note:** Duct sizes are available in 3" increments only. Maximum duct size for border 5 is 36 x 36.

## **Available Duct Sizes, Round Necks**



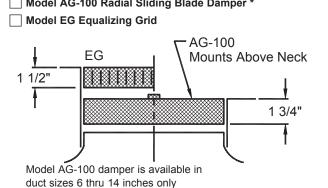
| Border Type 1, 5, 6 |                              |  |
|---------------------|------------------------------|--|
| Dimensions<br>A     | Available Round<br>Duct Size |  |
| 6 x 6               | 6                            |  |
| 9 x 9               | 6, 8                         |  |
| 12 x 12             | 8, 10, 12                    |  |
| 15 x 15             | 6, 8, 10, 12, 14             |  |
| 18 x 18             | 6, 8, 10, 12, 14, 16         |  |

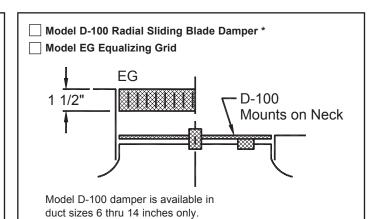
| Border Type 2,3,4           |              |                                 |  |
|-----------------------------|--------------|---------------------------------|--|
| Available<br>Module<br>Size | Minimum<br>A | Available<br>Round Duct<br>Size |  |
| 12 x 12                     | 6 x 6        | 6                               |  |
| 12 X 12                     | 9 x 9        | 6, 8                            |  |
|                             | 6 x 6        | 6                               |  |
| 24 x 24                     | 9 x 9        | 6, 8                            |  |
|                             | 12 x 12      | 6, 8, 10, 12                    |  |
|                             | 15 x 15      | 6, 8, 10, 12, 14                |  |
|                             | 18 x 18      | 6, 8, 10, 12                    |  |
|                             |              | 14, 16                          |  |

\*Note: Round duct sizes are available only in sizes shown.

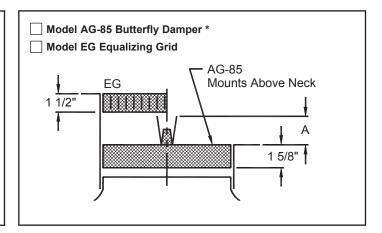
#### Accessories (Optional) for Round Neck Check If provided






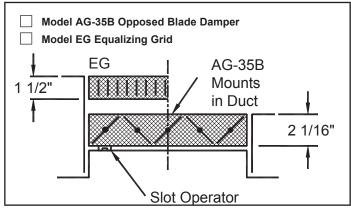


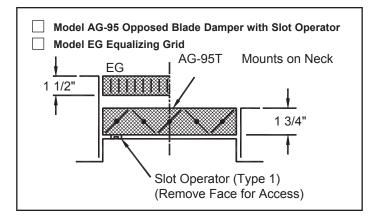
# Model AG-65 Combination Damper and Equalizing Grid \* AG-65 Mounts Above Neck Air Flow 1 1/2"



#### **Accessories (Optional) for Rectangular Neck**







All dimensions are in inches.

## **Accessories (Optional)**

| Check | ✓ | if | provided |
|-------|---|----|----------|
|-------|---|----|----------|

| Accessories |          | Nominal Round Duct Sizes |   |    |    |    |     |
|-------------|----------|--------------------------|---|----|----|----|-----|
| AC          | Cessones | 6                        | 8 | 10 | 12 | 14 | 16  |
|             | AG-100   | •                        | • | •  | •  | •  | N/A |
|             | D-100    | •                        | • | •  | •  | •  | N/A |
|             | AG-85    | •                        | • | •  | •  | •  | •   |
|             | AG-65    | •                        | • | •  | •  | •  | •   |
|             | EG       | •                        | • | •  | •  | •  | •   |
|             | EQT      | •                        | • | •  | •  | •  | •   |

| Accessories     | Nominal Rectangular Duct Sizes              |
|-----------------|---|
| AG-95 Type 1    |   |
| AG-35B          | Aveilable in Circo                          |
| EG-L/EG-S       | Available in Sizes<br>6 x 6 through 18 x 18 |
| AG-65-L/AG-65-S | o x o a nough to x to                       |
| EQT             |   |

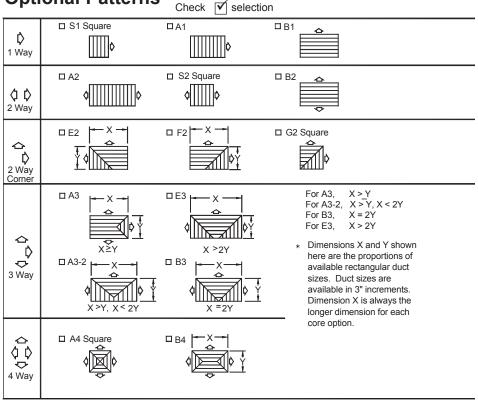
Available Sizes

# Other Accessories (Optional)

Standard Finish: #26 White

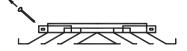
Model SR Square-to-Round Transition

#### **Optional Patterns**

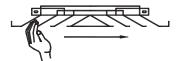


#### **Removing Center Core**

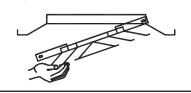
1. Remove shipping clips.



2. Push core sideways against spring.



3. Hold core securely and allow to drop down.



### **General Description**

- TITUS Model TDV is a high capacity ceiling diffuser. Because it maintains an unbroken horizontal flow pattern from maximum cfm down to minimum, it is an excellent choice for variable air volume application.
- · Core is removable from the face of the diffuser.
- Slot operator on optional, neck-mounted Model AG-95 damper allows easy volume adjustment by removing the diffuser core. (Rectangular necks only).
- Model TDV is extremely flexible, with cores available for 1, 2, 3 or 4-way horizontal flow patterns.
- · Material is heavy gauge steel.
- The TITUS TDV has louvered face with integrated induction vanes for exceptional air mixing.

