

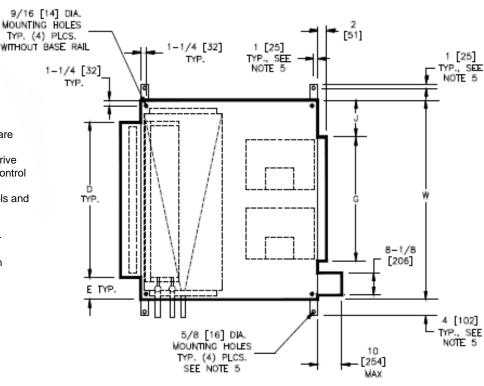
Submittal

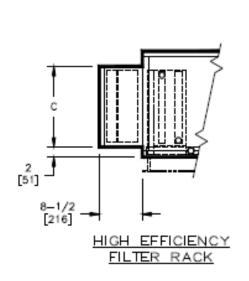
TBHD Dual Blower Arr. 3

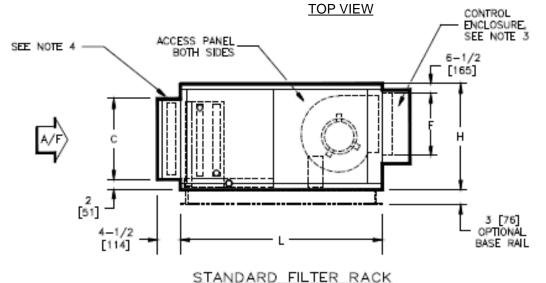
Model TBHD Direct Drive Dual Blower Coil Unit Discharge ARGT. 3

NOTES:

- 1.All dimensions are Inches [millimeters].All dimensions are
- ±1/4" [6mm]. Metric Values are soft conversion.
- 2.Right hand unit shown, left hand unit opposite. Motor/drive location may be specified Left or Right Hand. Standard control enclosure location matches motor/drive position.
- 3. Provide sufficient clearance to permit access To controls and comply with applicable codes and ordinances.
- 4.See drawing BC-TBHD-16.0 for filter rack details.
- 5.Base rail is optional on the base unit. See Drawing BC-
- TBHD-18.0. Base rails must be used with mixing box.
- 6.See coil connection details drawings for coil connection sizes and locations.







SIDE VIEW

DIMENSIONS

SIZE	FAN SIZE	L	W	Н	С	D	E	F	G	J
30	10 X 8	46	59	30	25	51	4	18	36-1/2	11-1/4
	[254 X 203]	[1168]	[1499}	[762]	[635]	[1295]	[102]	[457]	[927]	[286]
40	10 X 8	46	68	30	25	59	4-1/2	18	36-1/2	15-3/4
	[254 X 203]	[1168]	[1727]	[762]	[635]	[1499]	[114]	[457]	[927]	[400]

New	08/04/22	SP	New Release
Revision Date	Version Date	Initiated By	Description