

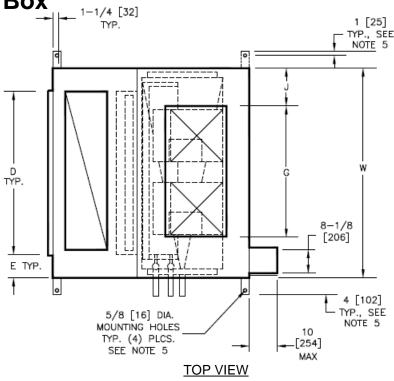
Submittal

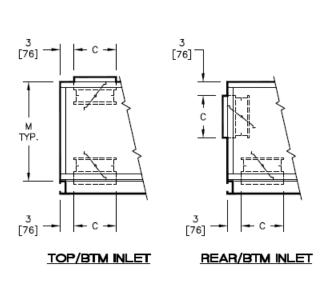
TBVD Dual Blower Arr. 2 & Mixing Box

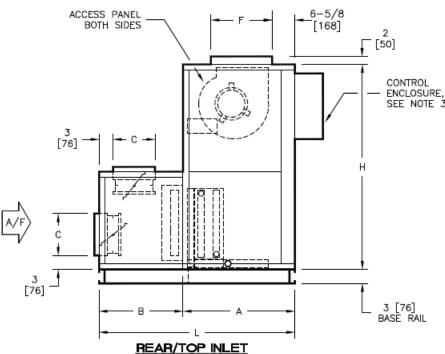
Model TBVD Direct Drive Dual Blower Coil Unit Basic Unit-Discharge ARTG.2 w/ Mixing Box

NOTES:

- 1.All dimensions are Inches [millimeters].All dimensions are $\pm 1/4$ " [6mm]. Metric values are soft conversion.
- 2.Right hand unit shown, left hand unit opposite. Motor/drive location may be specified Left or Right Hand. Standard control enclosure location matches motor/drive position.
- 3.Provide sufficient clearance to permit access to controls and comply with applicable codes and ordinances.
- 4.See drawing BC-TBHD-16.0 for filter rack details.
- 5. Outside and return air damper linkage is optional.
- 6.See coil connection details drawings for Coil connection sizes and locations.
- 7. High efficiency filter rack not available with mixing box.







SIDE VIEW

DIMENSIONS

SIZE	UNIT MODEL	L	W	Н	Α	В	С	D	E	F	G	J	М
30	10 X 8	51	59	56	30	21	12	45	7	18	36-1/2	11-1/4	30
30	[254 X 203]	[1295]	[1499]	[1422]	[762]	[533]	[305]	[1143]	[178]	[457]	[927]	[286]	[762]
40	10 X 8	54	68	59	30	24	15	48	10	18	36-1/2	11-1/4	30
40	[254 X 203]	[1372]	[1727]	[1499]	[762]	[610]	[381]	[1219]	[254]	[457]	[927]	[286]	[762]

New	08/04/22	SP	New Release		
Revision Date	Version Date	Initiated By	Description		