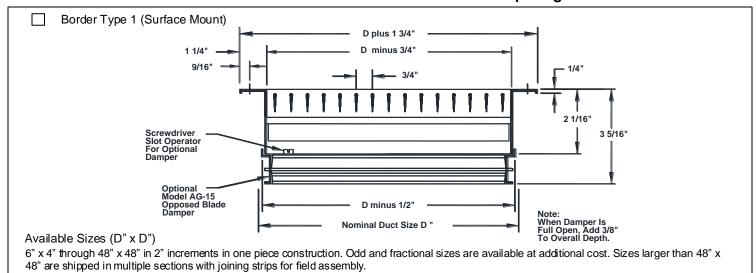


# Submittal

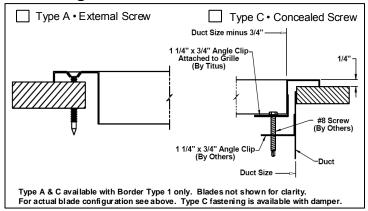
### **Louvered Supply Grilles • Aluminum**

Models: 300FL • Double Deflection • Front Long Blades • 3/4" Blade Spacing 300FS • Double Deflection • Front Short Blades • 3/4" Blade Spacing



Note: Wall or duct opening should be duct area ± 1/8". All dimensions are in inches.

#### **Fastenings**



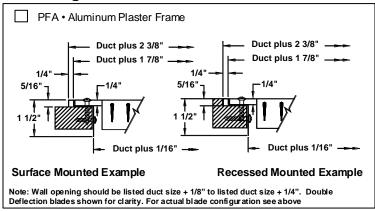


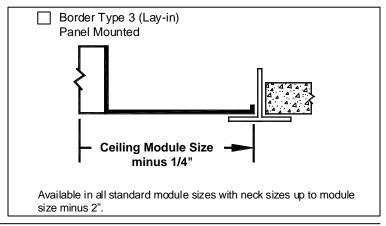
## General Description

Other Finish:

- Available with front louvers vertical or horizontal
- Optional opposed blade damper has screwdriver adjustment accessible through face of grille
- Front and rear louvers are individually adjustable

#### **Mounting Frames**





- Insect and debris screens are not available with damper option
- Material is aluminum
- #8 x 1 1/4" lg. Phillip's flat head sheet metal screws (painted)
- All dimensions are ± 1/16"

This submittal is meant to demonstrate general dimensions of this product. The drawings are not meant to detail every aspect of the product. Drawings are not to scale. Titus reserves the right to make changes without written notice.