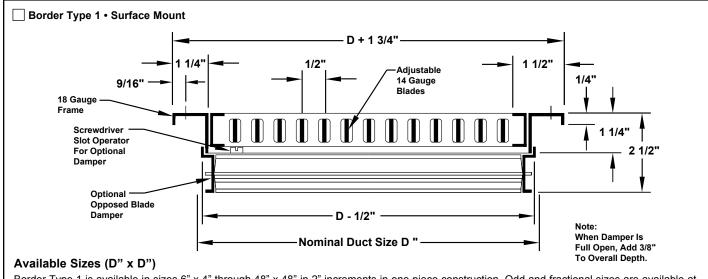
Heavy Duty Louvered Supply Grilles and Registers • Steel

Models: ☐ 301RL HD • Single Deflection • Long Blades with 1/2" Spacing

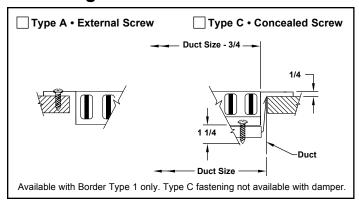
□ 301RS HD • Single Deflection • Short Blades with 1/2" Spacing



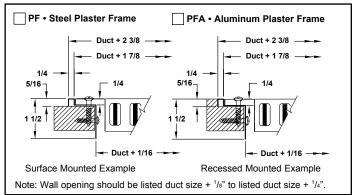
Border Type 1 is available in sizes 6" x 4" through 48" x 48" in 2" increments in one piece construction. Odd and fractional sizes are available at additional cost. Sizes larger than 48" x 48" are shipped in multiple sections with joining strips for field assembly.

Note: Wall or duct opening should be duct size ± 1/8." All dimensions are in inches.

Fastenings



Mounting Frames



Accessories (Optional)

Standard Finish: #26 White Check if provided Optional finish _ Neck mounted opposed blade damper (galvanized steel) EQT • Earthquake tabs Other _

General Description

- · 14 gauge front blades individually adjustable, 0° - 40° deflection.
- #8 x 11/4" lq. Phillips flat head sheet metal screws painted white.
- · Optional opposed blade damper has screwdriver adjustment accessible through face of register.
- · Material is steel.

All dimensions are ± 1/16".



Note: This submittal is meant to demonstrate general dimensions of this product. The drawings on this submittal are not meant to detail every aspect of the product with exactness. Drawings are not to scale. TİTUS reserves the right to make changes without written notice.