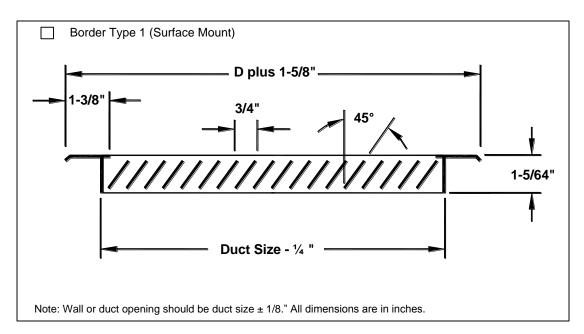


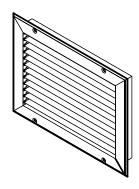
Submittal

Louvered Return Grilles 304 Stainless Steel

Models: 350RL-SS • 45° Deflection • Long Blades • ¾" Blade Spacing

350RS-SS • 45° Deflection • Short Blades • 3/4" Blade Spacing

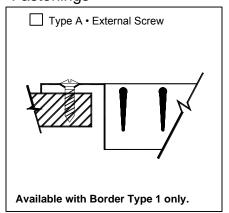




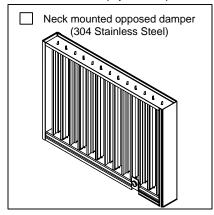
Available Sizes (D" x D")

Border Type 1 is available in sizes 6" x 4" through 48" x 48" in 2" increments in one piece construction. Odd and fractional sizes are available at additional cost. Sizes larger than 48" x 48" are shipped in multiple sections with aluminum joining strips for field assembly.

Fastenings



Accessories (optional)



Check **Y** if provided.

|] | PF-SS • 304 | Stainless Steel | Plaster Frame |
|---|-------------|-----------------|---------------|
| | | | |

Other : _____

Standard Finish: #04 Mill

Other Finish: _____

General Description -

- Available with louvers vertical or horizontal.
- All dimensions are ± ¹/₁₆."
- Optional opposed blade damper has screwdriver adjustment accessible through face of grille.
- Material is 304 Stainless Steel.
- Optional 316 Stainless Steel available.
- #8 X 1¼" lg. stainless steel Phillips flat head sheet metal screws.