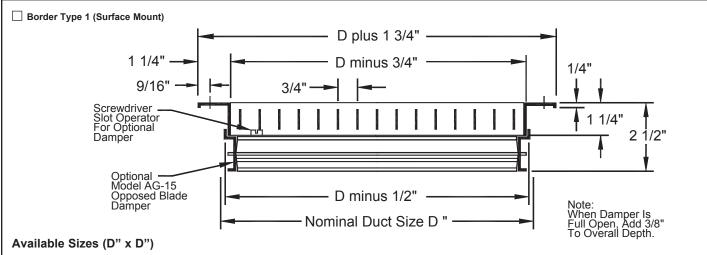


Louvered Return Grilles and Registers • Steel

Models: 350ZRL • 0° Deflection • Long Blades • 3/4" Blade Spacing

□ 350ZRS • 0° Deflection • Short Blades • ³/₄" Blade Spacing

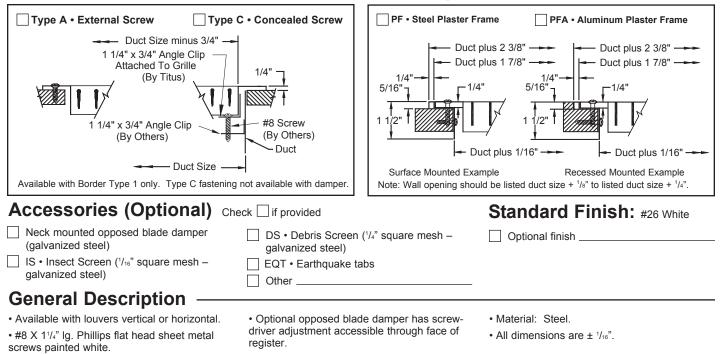


Border Type 1 is available in sizes 6" x 4" through 48" x 48" in 2" increments in one piece construction. Odd and fractional sizes are available at additional cost. Sizes larger than 48" x 48" are shipped in multiple sections with joining strips for field assembly.

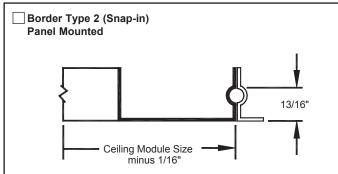
Mounting Frames

Note: Wall or duct opening should be duct size $\pm \frac{1}{8}$ ". All dimensions are in inches.

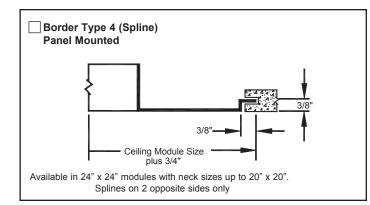
Fastenings



Optional Border Types Available



Available in 24" x 24" modules with neck sizes up to 20" x 20".



Border Type 2, 3, 4

Accessories & Options
Check if provided

AG-15 • Neck mounted opposed blade damper (galvanized steel)

IS • Insect Screen (1/16" square mesh – galvanized steel)

- DS Debris Screen (1/4" square mesh galvanized steel)
- EQT Earthquake tabs

Other _

Standard Finish: #26 White

Optional finish.

Border Type 7

• Accessories & Options Check if provided

- EQT Earthquake tabs
- Other _

Standard Finish: #26 White

Optional finish



