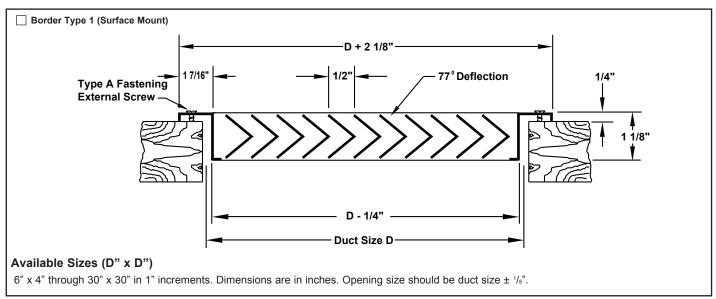
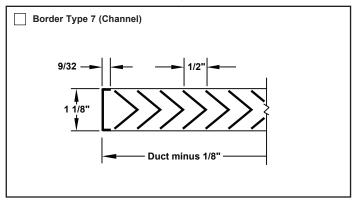


# **Door Return Grille • Sight Proof Steel**

Model T-700L • Long Blades T-700S • Short Blades

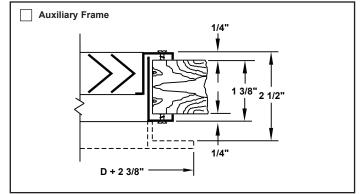


### **Additional Border Type**



## **Accessories (Optional)**

Check of if provided.



#### Standard Finish: #26 White

Optional finish \_\_\_\_\_

### **General Description**

- Model T-700 offers the largest free area possible with a completely sight proof design.
- Widely used, not only in doors, but also in place of exhaust and return grilles where it is important that the interior of the plenum or duct be concealed.
- Inverted-V blades not only block vision but also provide stiffness.
- Provides exceptional resistance to bumps and kicks.
- · Material is heavy duty 20 gauge steel.



Note: This submittal is meant to demonstrate general dimensions of this product. The drawings on this submittal are not meant to detail every SPG-17.0-S aspect of the product with exactness. Drawings are not to scale. TITUS reserves the right to make changes without written notice.

605 Shiloh Road • Plano, Texas 75074 • 972-212-4800