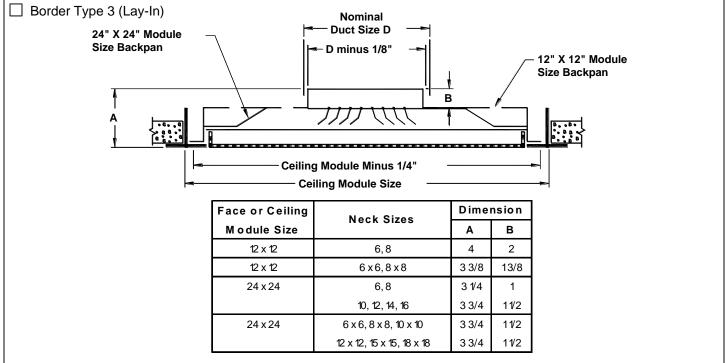


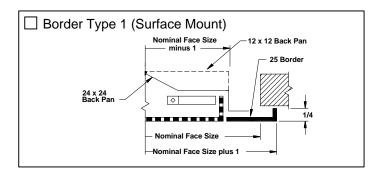
Submittal

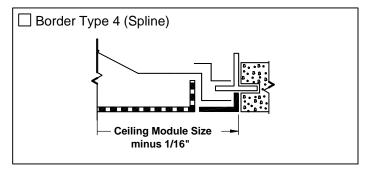
Perforated Ceiling Diffusers Aluminum • Flush Face • Curved Blade

Model: PCS-AA • Supply • 4-Way Adjustable Discharge Pattern



Note: See table below for back pan construction of available neck sizes.





Available Sizes for Border Types 1, 2, 3, 4, 4SL												
Face or		Nominal Duct Size D										
Ceiling Module Size	6 x 6	8 x 8	10 x 10	12 x 12	15 x 15	18 x 18	6" Dia.	8" Dia.	10" Dia.	12" Dia.	14" Dia.	16" Dia.
12 x12	•	•					•	•				
24 x 24	•	•	•	•	•	•	•	•	•	•	•	•

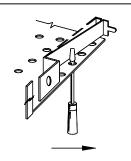
[·] Indicates available combination

All dimensions are in inches.

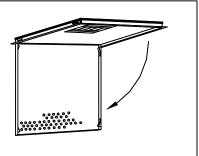
Note: Shaded neck sizes indicate the die-stamped backpan shown above is used. The square backpan is used for all other neck sizes.

Removing Perforated Face

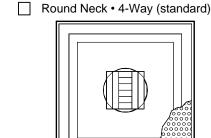
- 1. Insert small Screwdriver or other slim instrument to push latch inward from border.
- 2. Repeat on opposite side.



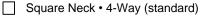
- 3. Face will now swing down with 2 remaining latches acting as hinges.
- For complete removal, release 2 remaining latches at left.

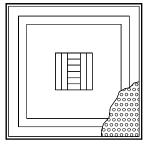


Adjusting Pattern Controllers Check of if provided.



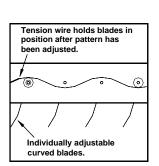
The pattern deflector in the neck of the diffuser consists of individually adjustable blades. These blades vary the discharge pattern from full horizontal to vertical and also damper the air volume.



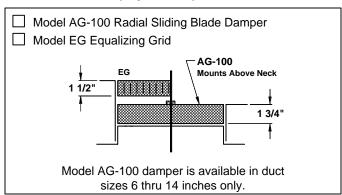


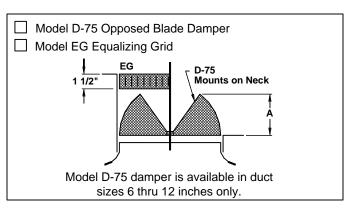
The standard Model PCS diffuser has a 4-Way discharge pattern. Also available are:

- ___ 1-Way
- 2-Way Corner
- 2-Way Opposite
- 3-Way

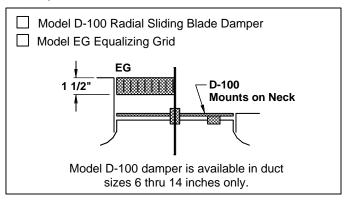


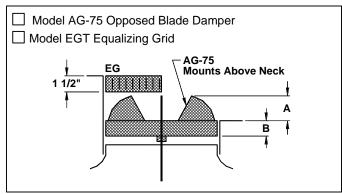
Accessories (Optional) for Round Neck





Check if provided.





Accessories (Optional) for Round Neck, continued

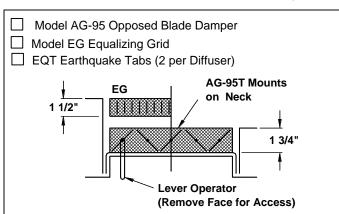
Dimension "A" in Inches, for Dampers Shown Above

Accessories	Nominal Round Duct Sizes							
Accessories	6	8	10	12	14			
AG-100	1	_		_	_			
D-100	1	_		_	_			
D-75	2 3/8	3 1/4	4 1/8	4 7/8	N/A			
AG-75	4 1/4	5 1/8	6	6 7/8	2 3/4			

Note: Model AG-100 and D-100 dampers have radial blades that slide in a horizontal plane. For that reason, no opening clearance "A" is dimensioned.

Accessories (Optional) for Rectangular Neck

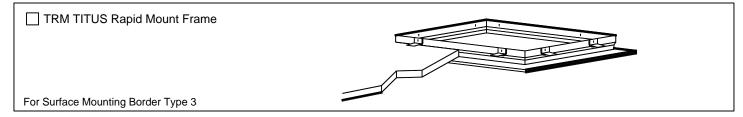
Check if provided.



Accessories		Nominal Round Duct Sizes							
		6 x 6	8 x 8	10 x 10	12 x 12	15 x 15	18 x 18		
	AG-95	•	•	•	•	•	•		
	EGT	•	•	•	•	•	•		
	EQT	•	•	•	•	•	•		

Accessories (Optional)

Check **Y** if provided.



Standard Finish: #26 White

General Description

- Model PCS-AA flush face perforated ceiling diffusers are designed to maximize throw.
- Excellent performance in variable air volume systems.
- Discharge pattern can be adjusted from horizontal to vertical. Can be adjusted before or after installation.
- Discharge pattern is easily adjusted by dropping the perforated face (see Page 2) and adjusting the curved blades.
- Dropping the perforated face also gives access for adjusting the optional dampers.
 - Perforated face has 3/16" diameter holes on 1/4" staggered centers.
- Inlet collar is approximately 1½" deep to allow easy duct connection.
- Material is heavy gauge aluminum face with steel backpan.