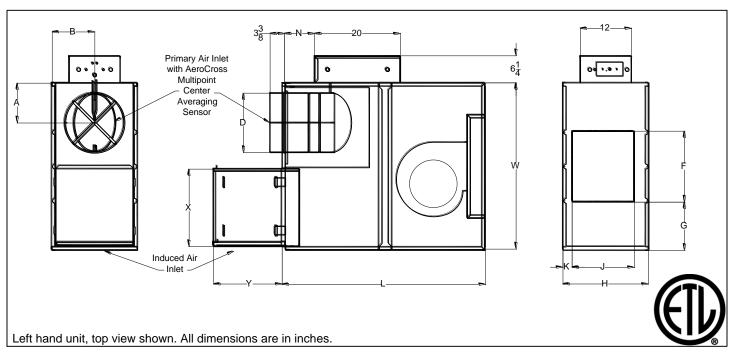


Submittal

ATFS-F Fantom IQTM, TITANTM Programmed ECM Motor

Ultra Quiet Fan Powered Terminal, Series Flow Analog Control, Pressure Independent



Unit Size	Inlet Size	Α	В	Х	Υ	D	Induced Height	Air Inlet Width	F	G	Н	J	K	L	N	W	Filter Size
В	6 8 10 12	6 6 7 8	8	19	13 ⁷ / ₈	5 ⁷ / ₈ 7 ⁷ / ₈ 9 ⁷ / ₈ 11 ⁷ / ₈	- 12 ⁵ / ₈	8 ³ / ₄	14	11 ¹ / ₂	16	11	2 1/4	43	2 ⁷ / ₈ 2 ⁷ / ₈ 4 ⁷ / ₈ 4 ⁷ / ₈	- 37	11 x 14
С	6 8 10 12	6 6 7 8				5 ⁷ / ₈ 7 ⁷ / ₈ 9 ⁷ / ₈ 11 ⁷ / ₈									2 ⁷ / ₈ 2 ⁷ / ₈ 4 ⁷ / ₈ 4 ⁷ / ₈		
D	10 12 14 16	7 8 10 11	10	18 ¹ / ₈	16 ⁷ / ₈	9 ⁷ / ₈ 11 ⁷ / ₈ 13 ⁷ / ₈ 15 ⁷ / ₈	16 ⁵ / ₈	15 ³ / ₄	16 ¹ / ₂	11 ¹ / ₄	20	14 ⁵ / ₈	2	46 ³ / ₄	4 ⁷ / ₈ 4 ⁷ / ₈ 6 ⁷ / ₈ 6 ⁷ / ₈	39	18 x 17
E	12 14 16	8 10 11				11 ⁷ / ₈ 13 ⁷ / ₈ 15 ⁷ / ₈									4 ⁷ / ₈ 6 ⁷ / ₈ 6 ⁷ / ₈		

ECM Motor Amperage Ratings

			<u> </u>	<u> </u>
Unit	Motor	120/1/60	277/1/60	208/1/60
Size	hp	FLA	FLA	FLA
B	1/3	5.0	2.6	3.3
C	1/3	5.0	2.6	3.3
D	1/2	7.7	4.1	5.0
E	3/4	9.6	5.5	7.9

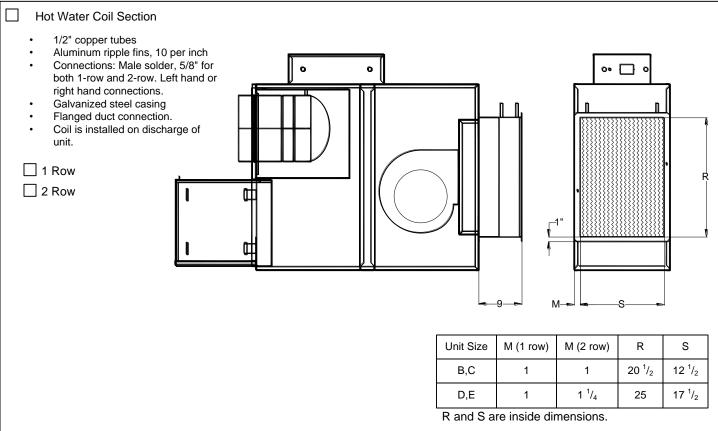
FLA = Full Load Amperage, as tested in accordance with UL 1995

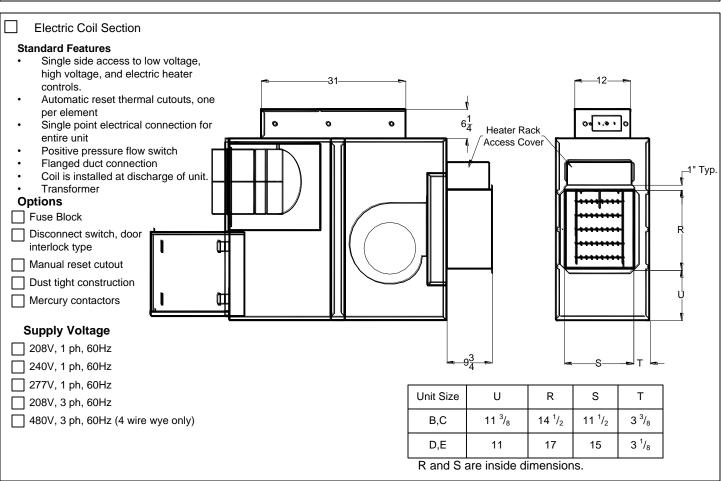
All fan motors are single phase, same voltage as electric coil (when supplied), with exception that 277V motors are used with 480V, 3 phase coils (4 wire wye).

Accessories (Optional)

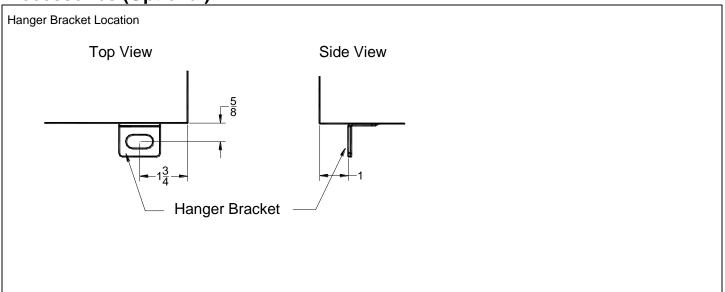
Check ✓ if provided.							
	Induced Air Filter, 1" thick, disposable construction type.						
	Fan disconnect switch (not ava	ilable	on units				
	Fibre Free Liner		1" EcoShield Liner				
	SteriLoc Liner		1" EcoShield Liner (Foil Face)				
	½" EcoShield Liner		1" Fibre Free Liner				
	½" Fibre Free Liner		Hanger Brackets				
	½" EcoShield Liner (Foil Face)		Cam Latch for Access Door				
	Fan unit fusing		OSP & IBC Certification				
	1" Fiberglass Liner						

Accessories (Optional)





Accessories (Optional)



General Description

- Heavy steel casing, with leak resistant construction.
- Dual density insulation, coated to prevent air erosion, meet requirements of NFPA 90A and UL 181.
- Ultra high efficiency, brushless DC ECM motor with a unique microprocessor based motor controller.
- Manual PWM controller allows simple screwdriver adjustment of fan speed.
- Optional remote PWM controller allows for a 0-10 V signal from the DDC controller to adjust the fan speed.

- Efficiencies of up to 70% across the entire operating range.
- Provides a large turndown ratio
- Constant volume regardless of changes in downstream static pressure allows for factory setting of cfm.
- Patent-pending FAST™
 attenuator system that greatly
 reduces radiated sound power
 levels. The FAST™ attenuator
 ships assembled inside the
 casing, pulls out easily and snaps
 into place for operation.
- Top and bottom access panels can be removed for service.
- Multipoint, center averaging velocity sensor.

- Primary air flow balancing connections.
- Pressure independent primary flow control.
- Single point electrical connections.
- Rectangular discharge opening is designed for flanged duct connections.
- Electronic proportional room thermostat with adjustable setpoints for temperature and airflow is included with unit.
- Minimum and maximum airflow adjustments are made at the thermostat, using a digital voltmeter.
- Only Titus analog controls approved for seismic installation.
- OSHPD Seismic Certification: OSP-0352-10