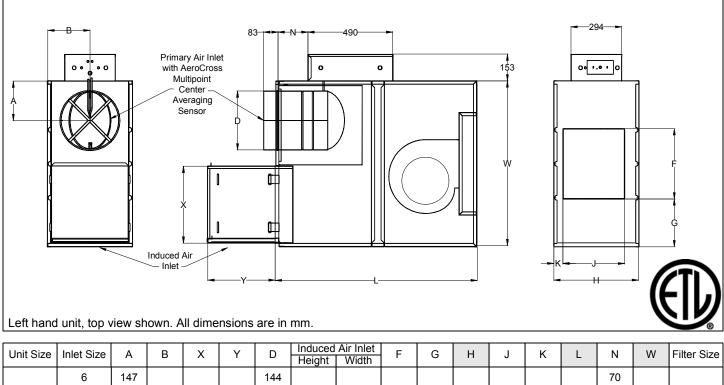
Submittal

M-ATFS-F-1.0 12-15-05

ATFS-F Fantom IQ[™]

Ultra Quiet Fan Powered Terminal, Series Flow Analog Control, Pressure Independent



							Tieigin	width									
В	6 8 10 12	147 147 172 196	196 4	483	352	144 193 242 294	- 321	217	356	282	392	279	55	1092	70 70 119 119	907	270 x 343
С	6 8 10 12	147 147 172 196				144 193 242 294									70 70 119 119	507	
D	10 12 14 16	172 196 245 270	254	4 444	4 291	242 291 340 389	422	364	404	286	490	358	49	1145	119 119 168 168	956	441 x 417
E	12 14 16	196 245 270				291 340 389									119 168 168		

Motor Amperage Ratings

Unit Size	Motor hp	120/1/60 FLA	208/240/1/60 FLA	277/1/60 FLA		
BCDE	¹ / ₆ ¹ / ₄ ¹ / ₃ ³ / ₄	2.3 4.0 8.5 8.6	0.9 1.8 3.6 4.2	0.8 1.4 3.0 4.5		

FLA = Full Load Amperage, as tested in accordance with UL 1995

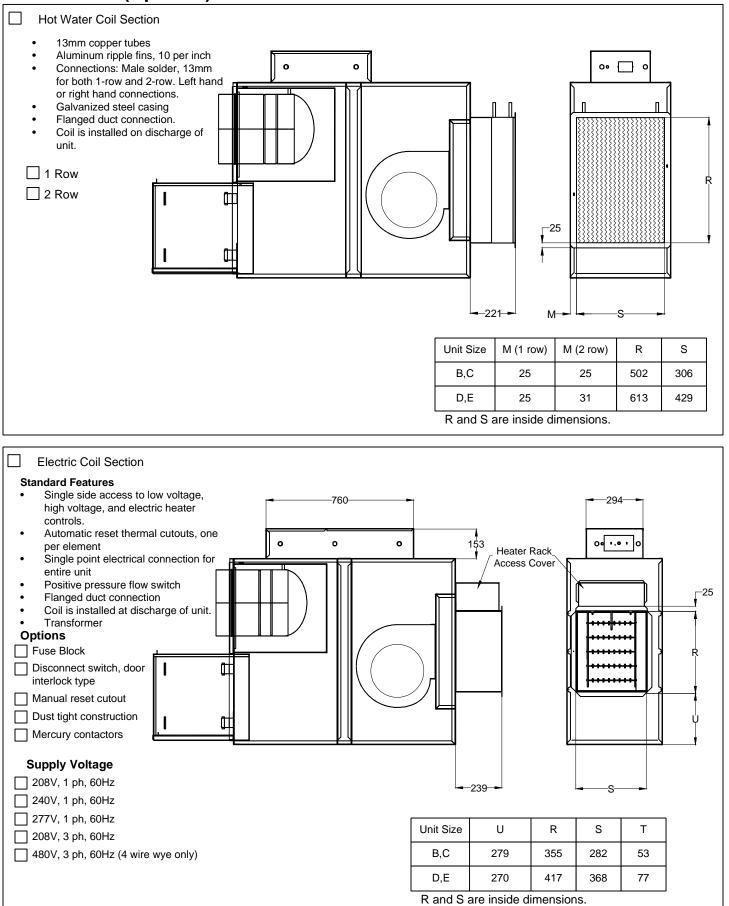
All fan motors are single phase, same voltage as electric coil (when supplied), with exception that 277V motors are used with 480V, 3 phase coils (4 wire wye).

Accessories (Optional)

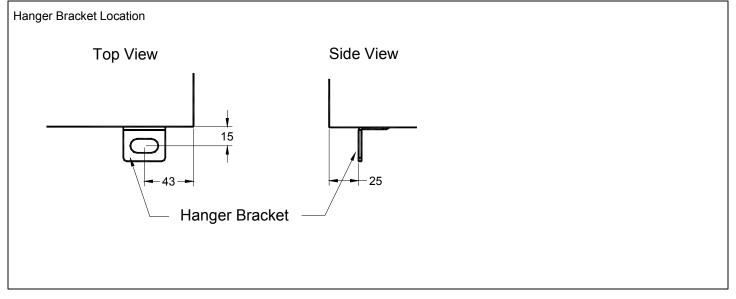
Check 🗹 if provided.

Induced Air Filter, 25mm thick, disposable construction type.							
Fan disconnect switch (not available on units with optional electric coils.)							
Fibre Free Liner		UltraLoc Liner					
SteriLoc Liner		25mm Fiberglass Liner					
Fan unit fusing		Hanger Brackets					
Cam Latch for Access Door							

Accessories (Optional)



Accessories (Optional)



General Description

- Heavy steel casing, with leak resistant construction.
- Dual density insulation, coated to prevent air erosion, meet requirements of NFPA 90A and UL 181.
- Energy efficient fan motor, permanent split capacitor type, mounted in vibration isolators.
- Adjustable SCR fan speed control with minimum voltage stop.
- Patent-pending FAST™ attenuator system that greatly reduces radiated sound power levels. The FAST™ attenuator ships assembled inside the casing, pulls out easily and snaps into place for operation.
- Top and bottom access panels can be removed for service.
- Multipoint, center averaging velocity sensor.
- Primary air flow balancing connections.

- Pressure independent primary flow control.
- Single point electrical connections.
- Rectangular discharge opening is designed for flanged duct connections.
- Electronic proportional room thermostat with adjustable setpoints for temperature and airflow is included with unit.
- Minimum and maximum airflow adjustments are made at the thermostat, using a digital voltmeter.

This submittal is meant to demonstrate general dimensions of this product. The drawings are not meant to detail every aspect of the product. Drawings are not to scale. Titus reserves the right to make changes without written notice.



605 Shiloh Road • Plano, Texas 75074• 972-212-4800

All rights reserved. No part of this work may be reproduced or transmitted in any form or by any means, electronic or mechanical, including photocopying and recording, or by any information storage retrieval system without permission in writing from Air Distribution Technologies