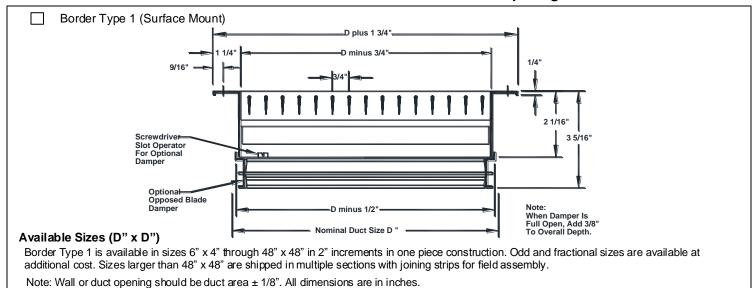


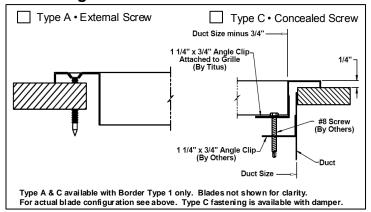
# Submittal

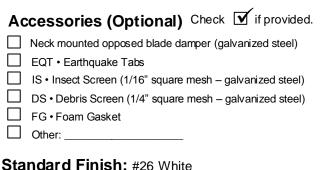
### **Louvered Supply Grilles • Steel**

Models: 300RL • Double Deflection • Long Front Blades • 3/4" Blade Spacing 300RS • Double Deflection • Short Front Blades • 3/4" Blade Spacing



#### **Fastenings**



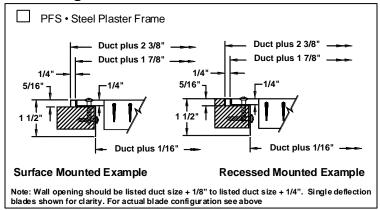


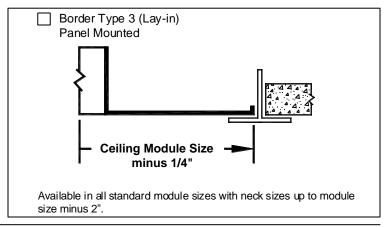
## General Description

Other Finish:

- Available with front louvers vertical or horizontal
- Optional opposed blade damper has screwdriver adjustment accessible through face of grille
- Front and rear louvers are individually adjustable

#### **Mounting Frames**





- Insect and debris screens are not available with damper option
- Material is stee
- #8 x 1 1/4" lg. Phillip's flat head sheet metal screws (painted)
- All dimensions are ± 1/16"

This submittal is meant to demonstrate general dimensions of this product. The drawings are not meant to detail every aspect of the product. Drawings are not to scale. Titus reserves the right to make changes without written notice.