

Submittal

AP-FT-1.0 05-29-07

□ FT-10

• 1" Slot

□ FT-15

• 1½" Slot

□ FT-20

• 2" Slot

☐ FTI-10

• 1" Slot

Insulated

□ FTI-15

• 11/2" Slot

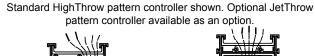
Insulated

□ FTI-20

• 2" Slot • Insulated

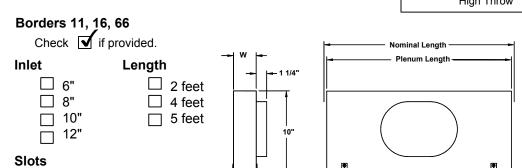
FlowTee (Suspension Systems)

FlowBar[™] Architectural Ceiling Diffusers Aluminum • FlowTee (for Suspension Systems only)









Standard	Dimensions		
Inlet Size	Width	Height	
6 Oval	6 1/4	5 1/4	
8 Oval	9 3/8	5 1/4	
10 Oval	12 1/2	5 1/4	
12 Oval	14 1/8	7 7/8	

2 CRB Pattern Controller

☐ High Throw ☐ Jet Throw

2 CRN 2 CRA

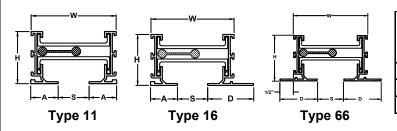
Border

☐ 11 ☐ 16

Flow Tee Model	(width) Slots			Nominal Inlets Length (inches)	Plenum Length (inches) L	Unit Length (inches)		
	1	2 CRN	2CRA	2CRB		Oval	Standard	Standard
FT, FTB-10	2 3/4	6 1/16	5 3	/16	24, 48, 60	6, 8, 10, 12	21 3/4, 45 3/4, 57 3/4	23 5/8, 47 5/8, 59 5/8
FT, FTB-15	3 3/4	8 1/16	7 3	/16	24, 48, 60	6, 8, 10, 12	21 3/4, 45 3/4, 57 3/4	23 5/8, 47 5/8, 59 5/8
FT, FTB-20	4 3/4	10 1/16	9 3	/16	24, 48, 60	6, 8, 10, 12	21 3/4, 45 3/4, 57 3/4	23 5/8, 47 5/8, 59 5/8
FTI, FTBI-10	2 3/4	6 1/16	5 3	/16	24, 48, 60	6, 8, 10, 12	21 3/4, 45 3/4, 57 3/4	23 5/8, 47 5/8, 59 5/8
FTI, FTBI-15	3 3/4	8 1/16	7 3	/16	24, 48, 60	6, 8, 10, 12	21 3/4, 45 3/4, 57 3/4	23 5/8, 47 5/8, 59 5/8
FTI, FTBI-20	4 3/4	10 1/16	9 3	/16	24, 48, 60	6, 8, 10, 12	21 3/4, 45 3/4, 57 3/4	23 5/8, 47 5/8, 59 5/8

Note: Pressure Vane is standard for 48" and 60" plenums only.

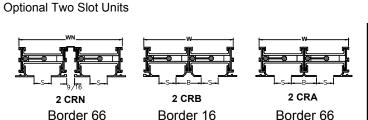
Optional FlowTee Border Types



	S	W	Α	D	Н
Model	Slot	Width	Border	Border	Height
	Width		Width	Width	
FT, FTI-10	1	2 3/4	7/8	1 3/8	1 11/16
FT, FTI-15	1 1/2	3 3/4	1 1/8	1 5/8	1 11/16
FT, FTI-20	2	4 3/4	1 3/8	1 7/8	1 11/16

Dimensions are in inches.





	S	В	W	WN
Model	Slot	Border	Width	Width
	Width	Width		
FT, FTI-10	1	1 7/16	5 3/16	6 1/16
FT, FTI-15	1 1/2	1 15/16	7 3/16	8 1/16
FT, FTI-20	2	2 7/16	9 3/16	10 1/16

5 1/4

5 1/4

5 1/4

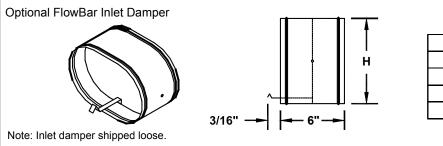
8

Inlet 6"

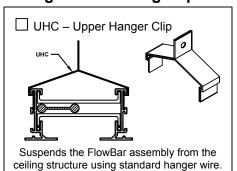
8"

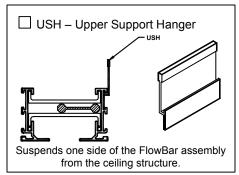
10'

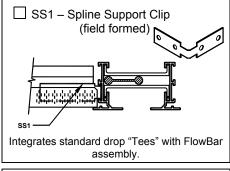
12"

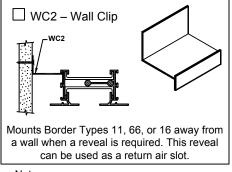


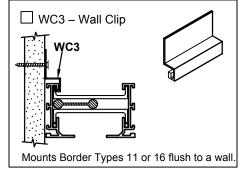
Check if provided. **Hanger & Mounting Clips**

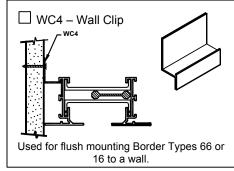












Notes:

- 1. Use only for single slot systems. Required for 9/16" tee systems.
- 2. Used for multiple slot systems. Required for 9/16"
- 3. Spline support clip is a connector clip bent at 90°.
- 4. Used for type 6 rail only.
- 5. Used for type 1 rail only.

Optional Blank-Offs

FBBO - 48" Field cut

Standard Finish:

#26 White border Flat Black interior

General Description —

- Standard length of diffuser sections are 2, 4 and 5 feet.
- Pattern controllers change direction of the air flow. Maximum length is 24". Pattern controllers are furnished in multiple sections for diffusers longer than 24".
- Diffuser material is extruded aluminum.
- Plenum is steel.



Note: This submittal is meant to demonstrate general dimensions of this product. The drawings on this submittal are not meant to detail every aspect of the product with exactness. Drawings are not to scale. TITUS reserves the right to make changes without written notice.