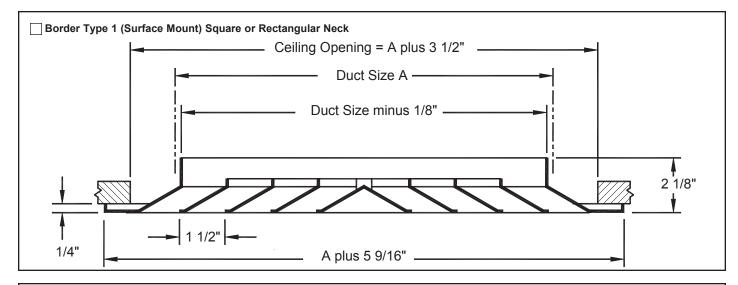
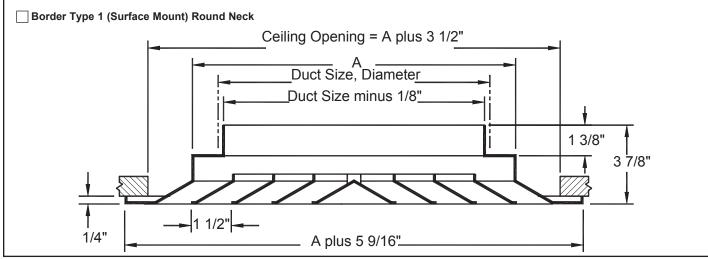
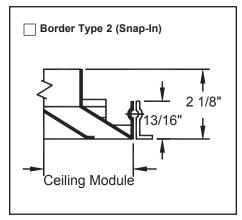
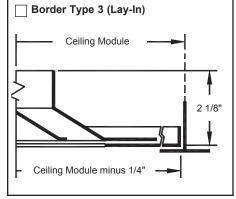
Square and Rectangular Ceiling Diffusers Aluminum • Louvered Face • High Capacity

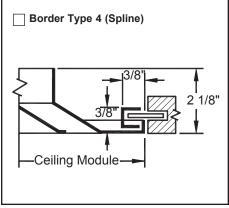
Model: TDC-AA • Square, Rectangular or Round Neck







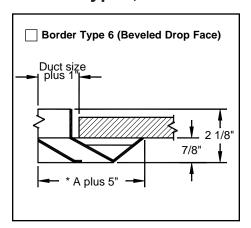




For Dimensions "A" see table on next page.

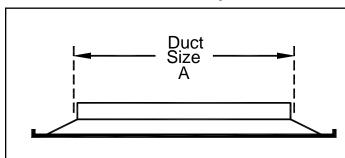
Dimensions are in inches.

Border Types, Dimensions (Continued)



* **Note:** Dimension A refers to either square/rectangular or round neck diffusers. See drawings below.

Available Duct Sizes, Square and Rectangular Necks

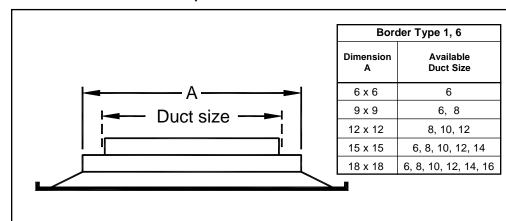


Border Type 1, 6		
Minimum Duct Size A	Maximum Duct Size A	
6 x 6	48 x 48	

Border Type 2, 3, 4				
Available Module Size	Minimum Duct Size A	Maximum Duct Size A		
12 x 12	6 x 6	9 x 9		
24 x 24	6 x 6	21 x 21		
48 x 24	12 x 12	42 x 21		

*Note: Duct sizes are available in 3" increments only.

Available Duct Sizes, Round Necks



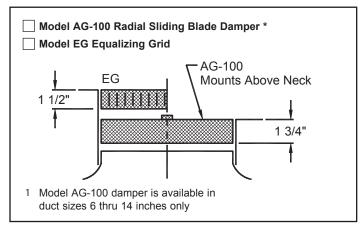
Border Type 2, 3, 4							
Available Module Size	Minimum A	Available Rnd. Duct Size					
12 x 12	6 x 6	6					
	9 x 9	6, 8					
	6 x 6	6					
	9 x 9	6, 8					
24 x 24	12 x 12	8, 10, 12					
	15 x 15	12, 14					
	18 x 18	6, 8, 10 12, 14, 16					

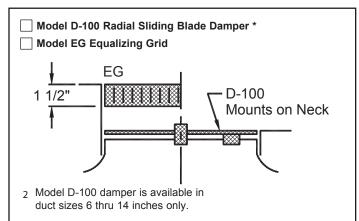
*Note: Round duct sizes are available only in sizes shown.

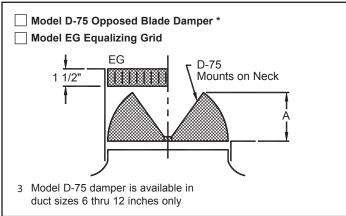
All dimensions are in inches.

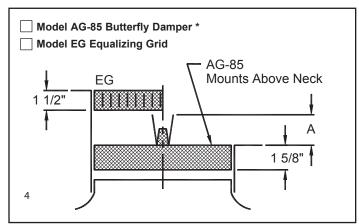
Accessories (Optional) for Round Neck

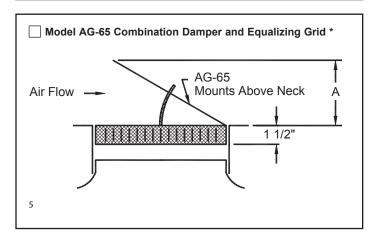
Check **v** if provided

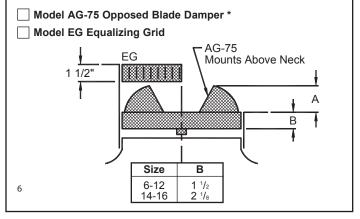












Dimension "A" in Inches, for Dampers Shown as Above

Accessories		Nominal Round Duct Sizes					
		6	8	10	12	14	16
1	AG-100	_	_	_	_	_	N/A
2	D-100	_	_	_	_	_	N/A
3	D-75	2 3/8	3 1/4	4 ¹ / ₈	4 7/8	N/A	N/A
4	AG-85	2 1/2	3 1/2	4 1/2	5 ¹ / ₂	6 1/2	7 1/2
5	AG-65	3 3/8	4 1/2	5 ¹ / ₂	7 1/8	8 5/8	9 7/8
6	AG-75	4 1/4	5 ¹ / ₈	6	6 ⁷ /8	2 3/4	3 1/2

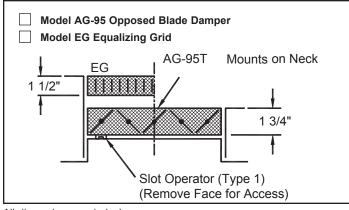
Notes 1 and 2:

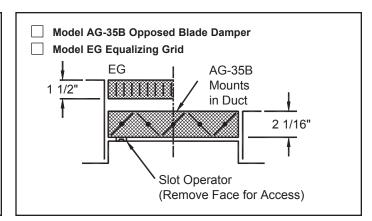
Model AG-100 and D-100 dampers have radial blades that slide in a horizontal plane. For that reason, no opening clearance "A" is dimensioned.

*Damper operators on all round neck dampers are screwdriver type. Remove diffuser core (See back page) for access.

Accessories (Optional) for Rectangular Neck

Check ✓ if provided





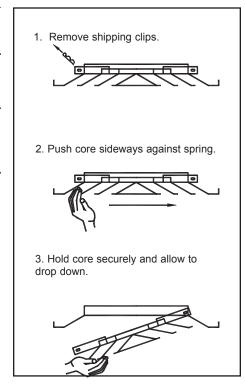
All dimensions are in inches.

Other Accessories (Optional)

Optional Patterns Check selection

☐ S1 Square □ A1 □ B1 ₿ 1 Way ☐ S2 Square □ A2 □ B2 ◊◊ 2 Way ☐ G2 Square 2 Way For A3. X > Y□ A3 □ E3 For A3-2, X > Y, X < 2YFor B3, X = 2YFor E3. X > 2Y \triangle Dimensions X and Y shown 0 here are the proportions of □ A3-2 □ B3 Ó. available rectangular duct 3 Way sizes. Duct sizes are available in 3" increments. Dimension X is always the longer dimension for each core option. □ A4 Square **4 \$** 4 Way

Removing Center Core



General Description

- TITUS Model TDC-AA is a high capacity ceiling diffuser. Because it maintains an unbroken horizontal flow pattern from maximum cfm down to minimum, it is an excellent choice for variable air volume applications.
- Core is removable from the face of the diffuser.
- Lever operator on optional Model AG-95 damper allows easy volume adjustment from the face of the diffuser. (Rectangular necks only).

Standard Finish: #26 White

- Model TDC-AA is extremely flexible, with cores available for 1, 2, 3 or 4-way horizontal flow patterns.
- Material is aluminum with miscellaneous steel components.



Note: This submittal is meant to demonstrate general dimensions of this product. The drawings on this submittal are not meant to detail every aspect of the product with exactness. Drawings are not to scale. TITUS reserves the right to make changes without written notice.

D-40.0-S