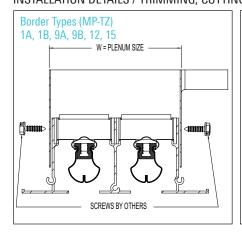
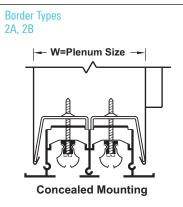
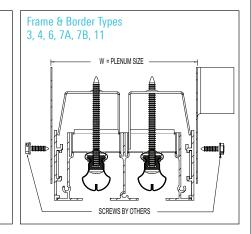


INSTALLATIONS

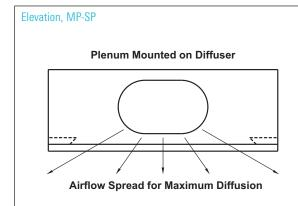
INSTALLATION DETAILS / TRIMMING, CUTTING, HANGING



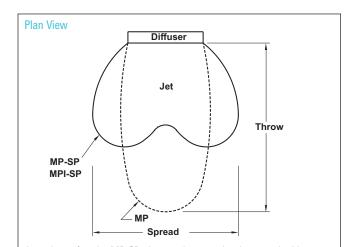




MP-SP PERFORMANCE



MP-SP models maximize air diffusion by shortening the throw and widening the spread of the discharge air. This is accomplished by internal baffling. The result is improved comfort in short-throw applications, as in exterior zones.



At a given cfm, the MP-SP plenum shortens the throw and widens the spread of the air leaving the diffuser (as compared with the MP plenum or standard plenum).