



#### Table of Contents

GRILLE & DIFFUSER ACCESSORIES	
GRD Accessories	K
OVED VENA	
OVERVIEW	
Overview	K
ALD DAL ANGING DEVICES	
AIR BALANCING DEVICES	
Round Dampers	
AG-75 (Opposed Blade)	
D-75 (Opposed Blade)	K
AG-85 (Butterfly)	
Square and Rectangular Dampers	
AG-15, AG-15-AA, AG-15-SS (Opposed Blade)	
AG-35, AG-35-AA, AG-35B, AG-35B-AA (Opposed Blade)	
AGR-35-AAS (Opposed Blade, Remote Cable Operated)	
AG-95, AG-95-AA (Opposed Blade)	K1
AG-125 (Double Blade)	
Damper with Grid	
AG-65AG-65-S, AG-65-L	
Equalizing Grid	
EG	
EG-S, EG-L	
Volume Extractors	
MOUNTING FRAMES	
Rapid MountTRM, TRM-S	
TDRM	
Plaster Frames	
PF, PFA, PF-SS	K2
CECTODIZING DAFFI F	
SECTORIZING BAFFLE	
SB	K2
DUCT ACCECCODIC	
DUCT ACCESSORIES	
FlexRight	
FlexaBoot	
Return Canopy	K2
ICONS	



## TITUS Redefine your comfort zone. The state of the state

#### **GRD** Accessories

## air balancing devices PAGES: K7-K22 AG-85 AG-35 (-AA, -35B, -35B-AA) AG-95 (-AA) AGR-35-AAS AG-45 AG-225

#### AIR BALANCING DEVICES

- Designed for quick access and easy adjustment
- Steel, aluminum or stainless steel material
- · Engineered to minimize noise, turbulance and resistance



#### PAGES: K23-K25



#### mounting frames



#### PF (-A,-SS)

#### PLASTER FRAMES

- Can be installed as either surface mount or recessed
- Steel, aluminum or stainless steel construction

#### TRM, (-S)

#### RAPID MOUNT • For use in plaster and sheet rock ceilings

- Lay-in style plaster frame that makes installation of GRD products simple and easy
- Extruded aluminum or steel construction
- · Available in custom sizes

#### TDRM

#### **RAPID MOUNT**

- For use in plaster and sheet rock ceilings
- Works with all Titus 24" x 24" lay-in type diffusers to a 30" x 30" lay-in module
- Aluminum construction

#### PAGE: K26



#### sectorizing baffle

#### SE

#### SPECIAL APPLICATIONS

- Used to baffle one or more quadrants of the diffuser inlet to achieve a desired air pattern
- · Steel construction

**Titus** 

#### PAGES: K27-K28



#### FLEX DUCT INSTALLATIONS

- Designed to form flexible duct into highly efficient 90° elbow
- Improves airflow and saves energy by eliminating kinks and restrictions
- · Works in retrofitting applications or new building construction
- Universal design fits flexible duct sizes 4" to 16"


#### duct accessories



#### RETURN AIR APPLICATIONS

- · An acoustical return sound boot that eliminates sound transfer in open plenum ceilings
- Available in two flex duct diameters 10" & 16"

#### PAGES: K29-K32



#### **RETURN AIR APPLICATIONS**

- The Return Canopy is an acoustical accessory
- Designed for ceiling plenum return air applications
- Reduces cross-talk noise between returns in a common plenum space
- Available in popular lay-in module sizes



#### Overview

Effective air balancing begins with the balancing provisions that are designed into the HVAC system and Titus offers a complete line of GRD accessories to meet these requirements. Titus air balancing devices are available in several nominal sizes and can be mounted directly to the diffuser inlet or duct mounted. They feature high quality, precision construction and can be ordered as accessories with the diffuser or grille, or as stand alone units.

- · Easy to select and specify
- · Designed for quick access and adjustment
- · Accurate, smooth and predictable in their response to adjustment
- Engineered for the least possible noise, turbulence and air resistance

Mounting and installation accessories provide solutions to enable the installation process to be faster and solve potential challenges should they arise.

- Designed to compliment aesthetics
- · Provide transitions between rough-in and finish out
- Enhance performance







#### Air Balancing Devices

#### AG-100 / D-100

- . Gang operated radial blades slide, each blade over the next, at right angles to the airflow
- Model AG-100 is separately mounted in the duct, just above the diffuser. Adjusts with a screwdriver from the face side of the diffuser.
- Model D-100 is the same as AG-100, but without the mounting ring. Mounts directly on the diffuser neck, flush with the top. Useful in flex duct or where height is limited.
- · Galvanized steel material



D-100



#### MODELS:

AG-100 D-100

#### FINISH:

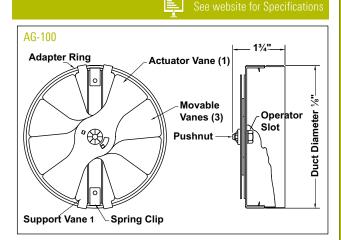
Standard Finish - #04 Mill

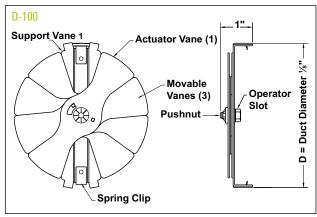
#### **OVERVIEW**

#### Round Dampers (Sliding Doors)

Effective air balancing begins with the balancing provisions that are designed into the HVAC system. Titus balancing devices are easy to select and specify. They are designed for quick access and adjustment and are engineered for the least possible noise, turbulence and air resistance. Titus makes available published flow factors for all Titus diffusers. This allows precision balancing to be performed in the field with accuracy based on prior test results.

Note: For 6", 8", 10", 12" and 14" Round Necks







#### AG-75

- Gang operated opposed blades (three sets on sizes 6 through 12 inches, four sets on 14 though 20 inches and six sets on 24 through 36 inches). Can be mounted directly into hard duct above diffuser neck. The damper can be easily adjusted from the face side of the diffuser.
- · Not recommended for use with flexible duct
- · Steel material



AG-75



air balancing

#### MODEL:

AG-75

#### FINISH:

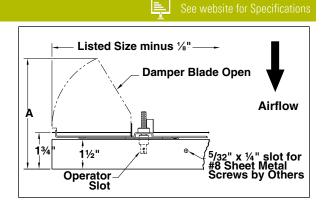
Standard Finish - #84 Black

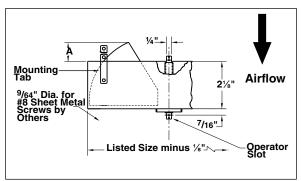
#### **OVERVIEW**

#### Opposed Blade

Effective air balancing begins with the balancing provisions that are designed into the HVAC system. Titus balancing devices are easy to select and specify. They are designed for quick access and adjustment and are engineered for the least possible noise, turbulence and air resistance. Titus makes available published flow factors for all Titus diffusers. This allows precision balancing to be performed in the field with accuracy based on prior test results.

Note: The photograph represents sizes 14" and larger





Nominal Size	Α
6	4 <sup>1</sup> /8
7	41/2
8	5
10	<b>5</b> <sup>7</sup> /8
12	63/4

Nominal Size	Α
14	3
15	31/4
16	35/8
18	13 <sub>/0</sub>

Nominal Size	A
20	5
24	37/8
30	5 <sup>3</sup> /8
36	7



#### D-75

- Mounts directly to the diffuser neck. Three sets of gang operated opposed blades distribute air evenly over the diffuser face. Quickly, easily adjusted from the face side of the diffuser.
- · Galvanized steel material



D-75

Redefine your comfort zone. ™ | www.titus-hvac.com



air balancing

#### MODEL:

D-75

#### FINISH:

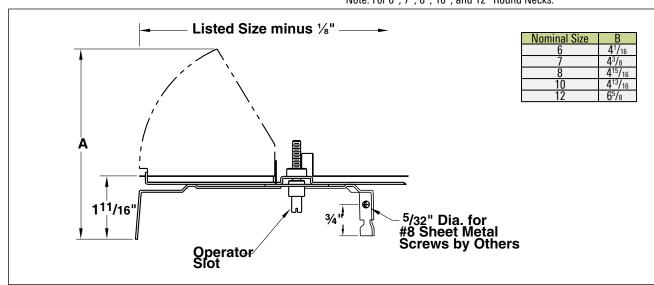
Standard Finish - #04 Mill

#### **OVERVIEW**

#### Opposed Blade

Effective air balancing begins with the balancing provisions that are designed into the HVAC system. Titus balancing devices are easy to select and specify. They are designed for quick access and adjustment and are engineered for the least possible noise, turbulence and air resistance. Titus makes available published flow factors for all Titus diffusers. This allows precision balancing to be performed in the field with accuracy based on prior test results.


Note: For 6", 7", 8", 10", and 12" Round Necks.





#### AG-85

- A low cost damper for volume control in round neck diffusers.
   Continuously adjustable. Friction pivots hold the heavy gauge blades at the desired setting. Quickly, easily adjusted from the face side of the diffuser.
- · Not recommended for use with flexible duct
- · Steel material



**AG-85** 



air balancin



See website for Specifications

#### MODEL:

AG-85 / Duct Mounted

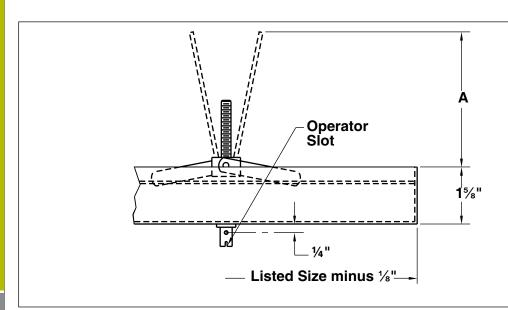
#### FINISH:

Standard Finish - #84 Black

#### **OVERVIEW**

#### Butterfly

Effective air balancing begins with the balancing provisions that are designed into the HVAC system. Titus balancing devices are easy to select and specify. They are designed for quick access and adjustment and are engineered for the least possible noise, turbulence and air resistance. Titus makes available published flow factors for all Titus diffusers. This allows precision balancing to be performed in the field with accuracy based on prior test results.



Nominal Size	Α
4	1 <sup>7</sup> / <sub>16</sub>
5	1 <sup>15</sup> / <sub>16</sub>
6	27/16
7	2 <sup>15</sup> / <sub>16</sub>
8	37/16
10	<b>4</b> <sup>7</sup> / <sub>16</sub>
12	5 <sup>7</sup> / <sub>16</sub>
14	67/16
15	615/16
16	77/16
18	87/16
20	97/16
24	11 <sup>7</sup> / <sub>16</sub>

## TITUS Redefine your comfort zone.

#### AG-15

- · Neck mounted
- · Uses steel s-clips for easy mounting and removal
- Steel and 304 Stainless Steel models are slot operated
- · Aluminum model is lever operated



AG-15

Redefine your comfort zone. ™ | www.titus-hvac.com



air balancing

#### MODELS:

AG-15 / Galvanized Steel AG-15-AA / Aluminum AG-15-SS / 304 Stainless Steel

#### FINISH:

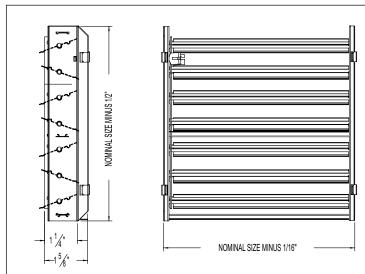
Standard Finish - #04 Mill

#### **OVERVIEW**

#### Square & Rectangular Dampers / Opposed Blade

Effective air balancing begins with the balancing provisions that are designed into the HVAC system. Titus balancing devices are easy to select and specify. They are designed for quick access and adjustment and are engineered for the least possible noise, turbulence and air resistance. Titus makes available published flow factors for all Titus diffusers. This allows precision balancing to be performed in the field with accuracy based on prior test results.

Note: Available only for 300/350 Series, 50F, 8R and 8F models



Note: Available in one piece construction up to 24" x 18". Large sizes are made in multiple sections up to 48" x 48".

K

\G-15



#### AG-15-HD

- · Neck mounted
- Uses steel s-clips for easy mounting and removal
- . Designed to fit drum louver (DL) models only



AG-15-HD



air balancing



an wahsita for Spacifications



AG-15-HD / Steel / Heavy Duty Neck-Mounted

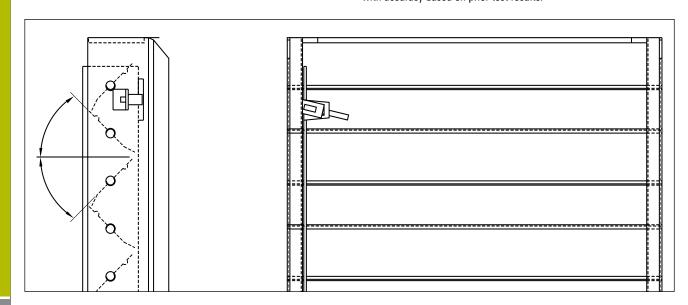
#### FINISH:

Standard Finish - #04 Mill

#### **OVERVIEW**

#### Opposed Blade

Effective air balancing begins with the balancing provisions that are designed into the HVAC system. Titus balancing devices are easy to select and specify. They are designed for quick access and adjustment and are engineered for the least possible noise, turbulence and air resistance. Titus makes available published flow factors for all Titus diffusers. This allows precision balancing to be performed in the field with accuracy based on prior test results.



K12



#### AG-35

- Gang-operated opposed blades meter air volume precisely with minimum air disturbance
- Model AG-35 installs in the duct immediately behind the diffuser
- Model AG-35B installs in the duct, separated from the diffuser
- Model numbers with the suffix AA denote aluminum construction with miscellaneous steel parts
- Available Operators:

#1 Slot Operated (Supply)

#8 Slide (lever)

Operated (Return)



AG-35



air balancing

#### **MODELS:**

AG-35 / Steel / Neck Mounted AG-35-AA / Aluminum / Neck Mounted AG-35B / Steel / Duct Mounted AG-35B-AA / Aluminum / Duct Mounted

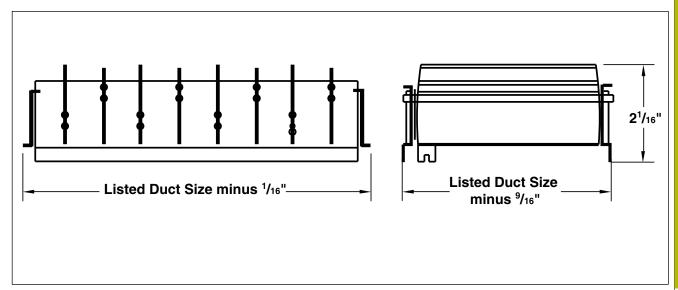
#### FINISH:

Standard Finish - #04 Mill

#### **OVERVIEW**

#### Opposed Blade

Effective air balancing begins with the balancing provisions that are designed into the HVAC system. Titus balancing devices are easy to select and specify. They are designed for quick access and adjustment and are engineered for the least possible noise, turbulence and air resistance. Titus makes available published flow factors for all Titus diffusers. This allows precision balancing to be performed in the field with accuracy based on prior test results.



Note: Available in one piece construction up to 30" x 12". Large sizes are made in multiple sections up to 48 x 48 inches.



#### AGR-35-AAS

- Model AGR-35-AA-S is a remote cable-operated damper for ductmounted applications, separate from the diffuser
- · Gang-operated opposed blades meter air volume precisely with minimal air disturbance
- · Constructed of heavy-duty extruded aluminum with miscellaneous steel parts
- Cable available in lengths of 2 feet through 12 feet in 1 foot increments
- · Cable assembly shipped loose for field installation
- Dampers require one to three cables for operation based on width. Sizes 6 to 16 inches require one cable, 18 to 32 inches require two cables, and 34 to 48 inches require three cables.



AGR-35-AAS



**OVERVIEW** 

Opposed Blade / Remote Cable Operated

Effective air balancing begins with the balancing provisions that are designed into the HVAC system. Titus balancing devices are easy to select and specify. They are designed for quick access and adjustment and are engineered for the least possible noise, turbulence and air resistance. Titus makes available published flow factors for all Titus diffusers. This allows precision balancing to be performed in the field with accuracy based on prior test results.

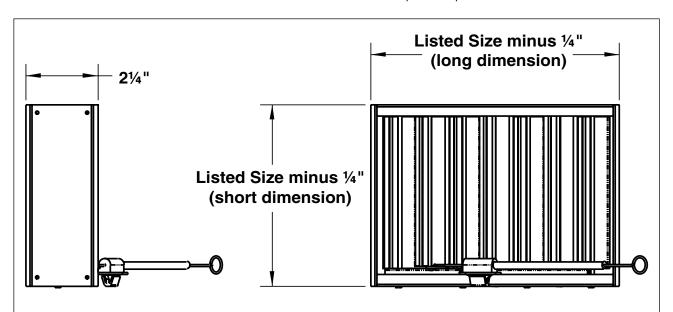




AGR-35-AAS

#### FINISH:

Standard Finish - #04 Mill







#### AG-95 / AG-95-AA

- For use with all Titus Series TDC louvered diffusers, as well as with all perforated diffusers having square or rectangular necks
- The blades distribute air evenly over the diffuser neck opening, in addition to regulating the airflow accurately. An operating lever is accessible from the face side of the diffuser.
- Attaches quickly with sheet metal screws directly to the diffuser neck (screws provided by others)
- Also available with a slot operator for use with Titus TDV and TDX model diffusers



AG-95 / AG-95-AA



air balancing

#### MODELS:

AG-95 / Steel AG-95-AA / Aluminum

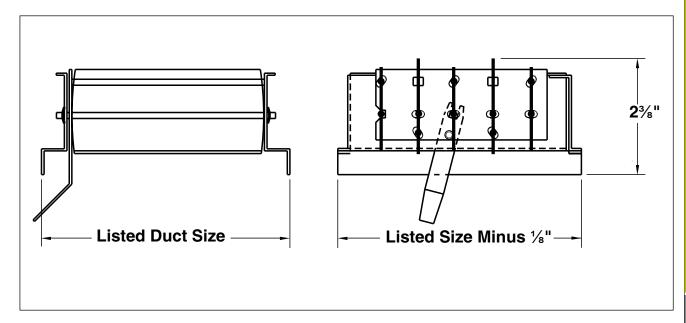
#### FINISH:

Standard Finish - #84 Black

#### **OVERVIEW**

#### Opposed Blade

Effective air balancing begins with the balancing provisions that are designed into the HVAC system. Titus balancing devices are easy to select and specify. They are designed for quick access and adjustment and are engineered for the least possible noise, turbulence and air resistance. Titus makes available published flow factors for all Titus diffusers. This allows precision balancing to be performed in the field with accuracy based on prior test results.







- Two sets of independently adjustable blades in one damper. The airentering set deflects air from the main duct into the take-off. The air leaving the unit equalizes airflow into the diffuser.
- A suffix "S" on the model number denotes blades parallel to the short dimension, "L" denotes blades parallel to the long dimension
- Extruded aluminum blades, steel frame



AG-125



air balancing

#### MODEL:

AG-125

#### FINISH:

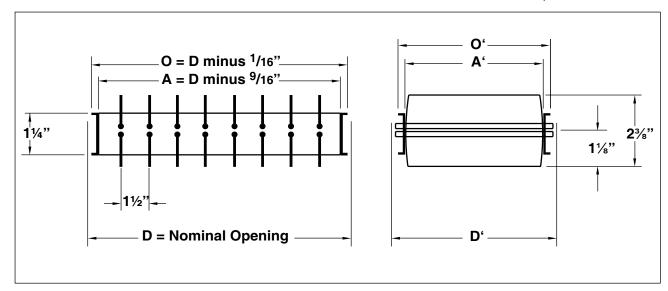
Standard Finish - #04 Mill

#### **OVERVIEW**

#### Double Blade

Effective air balancing begins with the balancing provisions that are designed into the HVAC system. Titus balancing devices are easy to select and specify. They are designed for quick access and adjustment and are engineered for the least possible noise, turbulence and air resistance. Titus makes available published flow factors for all Titus diffusers. This allows precision balancing to be performed in the field with accuracy based on prior test results.

Note: Model AG-125 is for TDC diffusers only



#### AG-65

- Quickly installed with sheet metal screws flush with entrance to the branch take-off. The damper blade opens upstream in the main duct to catch the air and divert it into the take-off.
- Individually adjustable vanes with friction pivots equalize velocities entering the diffuser neck
- Nominal Sizes: 4, 5, 6, 7, 8, 10, 12, 14, 15, 16, 18, 20, 24, 30, 36



AG-65

Redefine your comfort zone. ™ | www.titus-hvac.com



air balancing

#### MODEL:

AG-65 / For Round Necks

#### FINISHES:

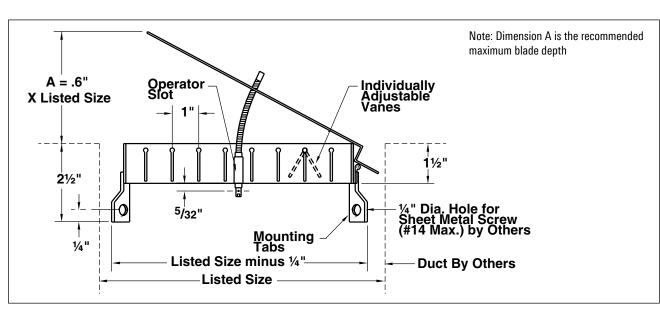
Standard Finish - #84 Black Optional Finish - #04 Mill

#### **OVERVIEW**

#### Damper with Grid

Effective air balancing begins with the balancing provisions that are designed into the HVAC system. Titus balancing devices are easy to select and specify. They are designed for quick access and adjustment and are engineered for the least possible noise, turbulence and air resistance. Titus makes available published flow factors for all Titus diffusers. This allows precision balancing to be performed in the field with accuracy based on prior test results.







#### AG-65 (S, L)

- Quickly installed with sheet metal screws flush with the entrance to the branch take-off (screws by others.) The damper blade opens upstream in the main duct to catch the air and divert it into the takeoff.
- Individually adjustable vanes with friction pivots equalize velocities entering the diffuser neck
- The suffix "S" or "L" denotes vanes parallel to the short or long dimension. Maximum length/width ratio is 2:1. Maximum size is 30 x 30 inches.



AG-65 (S, L)



air balancing

#### MODELS:

AG-65-S AG-65-L / For Square & Rectangular Necks

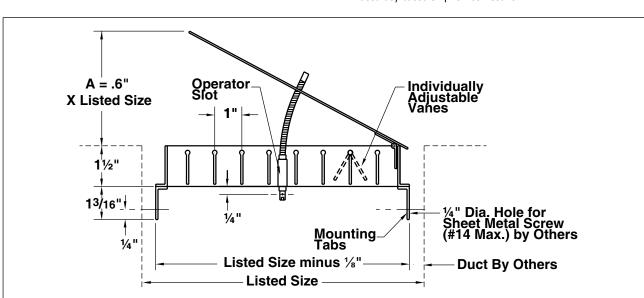
#### FINISHES:

Standard Finish - #84 Black Optional Finish - #04 Mill



#### Damper with Grid

Effective air balancing begins with the balancing provisions that are designed into the HVAC system. Titus balancing devices are easy to select and specify. They are designed for quick access and adjustment and are engineered for the least possible noise, turbulence and air resistance. Titus makes available published flow factors for all Titus diffusers. This allows precision balancing to be performed in the field with accuracy based on prior test results.





#### EG

- Equalizes the airflow into the branch duct or diffuser neck. Also gives directional control of airflow. Specially designed Titus airfoil vanes give maximum control with minimum noise and turbulence. The vanes are individually adjustable, with friction pivots to hold the desired settings.
- For nominal round duct sizes 4 through 36 inches



Redefine your comfort zone. ™ | www.titus-hvac.com



#### MODEL:

EG / For Round Necks

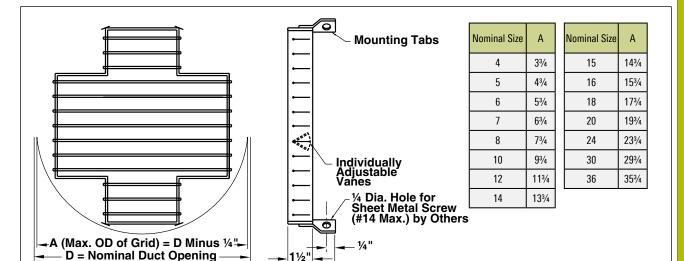
#### FINISHES:

Standard Finish - #84 Black Optional Finish - #04 Mill

#### **OVERVIEW**

#### Equilizing Grid

Effective air balancing begins with the balancing provisions that are designed into the HVAC system. Titus balancing devices are easy to select and specify. They are designed for quick access and adjustment and are engineered for the least possible noise, turbulence and air resistance. Titus makes available published flow factors for all Titus diffusers. This allows precision balancing to be performed in the field with accuracy based on prior test results.



**--2½**"-





- Equalizes the airflow into the branch duct or diffuser neck. Also gives directional control of airflow. Specially designed Titus airfoil vanes give maximum control with minimum noise and turbulence.
- The vanes are individually adjustable, with friction pivots to hold the desired settings
- The suffix "S" or "L" denotes vanes parallel to the short or long dimension





air balancing

#### MODELS:

EG-S

EG-L / For Square & Rectangular Necks

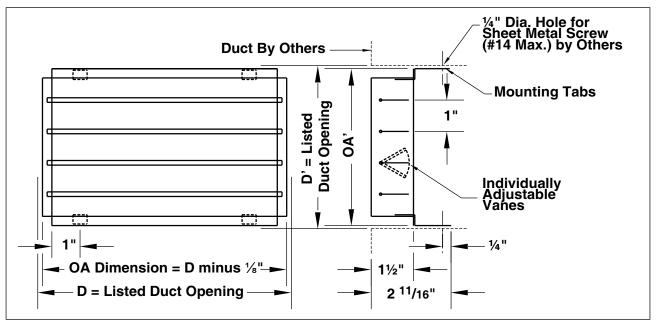
#### FINISHES:

Standard Finish - #84 Black Optional Finish - #04 Mill



#### Equilizing Grid

Effective air balancing begins with the balancing provisions that are designed into the HVAC system. Titus balancing devices are easy to select and specify. They are designed for quick access and adjustment and are engineered for the least possible noise, turbulence and air resistance. Titus makes available published flow factors for all Titus diffusers. This allows precision balancing to be performed in the field with accuracy based on prior test results.





#### AG-45 / AG-225

- · Gang-operated parallel vanes are fully adjustable from open to closed. The carefully designed vane cross-section minimizes pressure drop and turbulence. The extractor provides uniform air distribution across the stub duct or diffuser neck.
- Factory assembled, installs easily with two sheet metal screws (screws by others.) Choice of three operators as illustrated below. Maximum recommended size is 36 x 12 inches. Maximum duct velocity is 2500 fpm.





AG-45

AG-225





#### MODELS:

AG-45 / 1" Spacing AG-225 / 2" Spacing

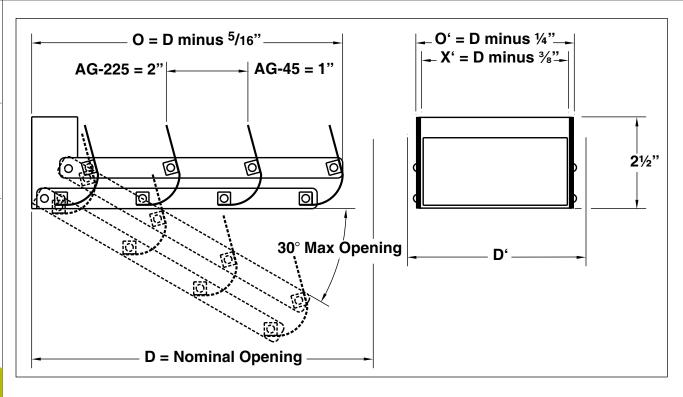
#### **FINISH**

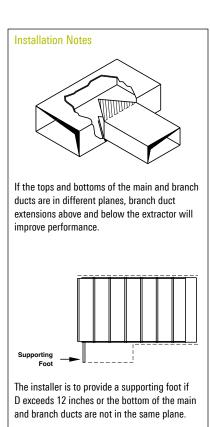
Standard Finish - #04 Mill


#### **OVERVIEW**

#### Volume Extractors

Effective air balancing begins with the balancing provisions that are designed into the HVAC system. Titus balancing devices are easy to select and specify. They are designed for quick access and adjustment and are engineered for the least possible noise, turbulence and air resistance. Titus makes available published flow factors for all Titus diffusers. This allows precision balancing to be performed in the field with accuracy based on prior test results.









#### Mounting Frames

#### TRM / TRM-S

- Model TRM Titus Rapid Mount Frame allows T-bar, lay-in type diffusers (border Type 3) to be installed in surface mounting applications (border Type1)
- TRM frame is installed in opening and secured in place using security clips. Screws are mounted flush in frame mounting holes.
- Rapid Mount Frame can be mounted in plaster or sheet rock ceiling
- The TRM can be used to access ceiling plenum. Diffuser with flex connection can be lifted out of frame to access ceiling space.
- · Material is aluminum with steel fasteners



TRM / TRM-S



#### **MODELS:**

TRM / Aluminum TRM-S / Steel

#### FINISHES:

Standard Finish - #26 White

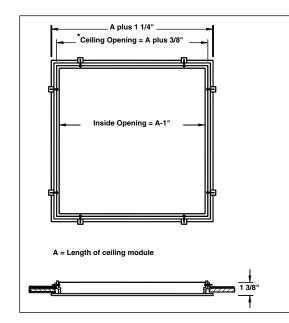
Optional Finishes - #01 Aluminum / #04 Mill

#### **OVERVIEW**

#### Rapid Mount

Titus mounting frames make installation of grilles, diffusers and other ceiling components in plaster and sheet rock ceilings as simple as inserting them in a standard T-bar type ceiling. For typical applications, the frame has adjustable fastening clips which adapt to a variety of plaster and sheet rock ceiling thicknesses.

Note: For plaster and sheet rock ceilings





Ceiling Module	Recommended C	eiling Opening*			
Celling Woulde	В	С	ĺ		
12 x 12	121/2	121/2			
300 x 300mm	313mm	313mm	]		
16 x 16	161/2	161/2			
20 x 20	201/2	201/2	1		
24 x 12	241/2	121/2	1		
24 x 24	241/2	241/2	1		
600 x 600mm	613mm	613mm	1		
36 x 24	361/2	241/2	1		
48 x 12	481/2	121/2	1		
48 x 24	481/2	241/2	1		
60 x 12	601/2	121/2	1_		
60 x 24	601/2	241/2	1 lh .		istable up and
72 x 12	721/2	121/2	1 Ш. :	down to fit	
72 x 24	721/2	241/2	1 <b>II</b> I '	ceiling thic	knesses.
*Check actual dir opening before in	nensions of ceiling estallation		1 1/8" —	3/16"	1/2" to 7/8"
				F	rame Detail





- The TDRM allows T-bar, lay-in type diffusers (border type 3) to be installed in 30 x 30 ceiling tees
- Can be used with all Titus diffusers that are 24 x 24 lay-in type
- Can be used to access ceiling plenum. Diffuser with flex connection can be lifted out of frame to access ceiling space.







#### MODEL:

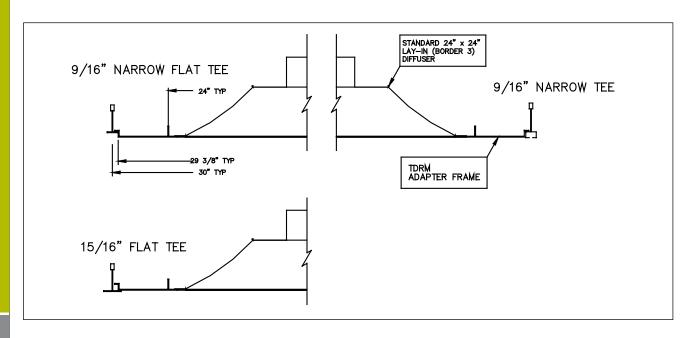
TDRM / Aluminum

#### FINISHES:

Standard Finish - #26 White Optional Finish - #01 Aluminum / #04 Mill

#### **OVERVIEW**

Titus mounting frames make installation of grilles, diffusers and other ceiling components in plaster and sheet rock ceilings as simple as inserting them in a standard T-bar type ceiling. For typical applications, the frame has adjustable fastening clips which adapt to a variety of plaster and sheet rock ceiling thicknesses.



• Not available in sizes over 48 inches in either dimension

Wall opening should be listed duct size plus 1/8" to listed duct size

. Models PF, PFA, and PF-SS can be installed as either surface mount

PF / PFA / PF-SS

or recessed

# Redefine your comfort zone. ™ | www.titus-hvac.com



PF / PFA / PF-SS



#### MODELS:

PF / Steel PFA / Aluminum PF-SS / 304 Stainless Steel

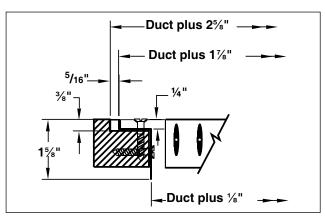
#### **FINISHES:**

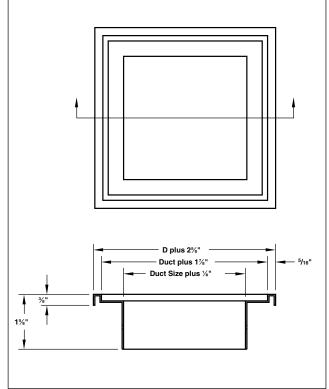
Standard Finish - #26 White Optional Finish - #01 Aluminum / #04 Mill

#### **OVERVIEW**

#### Plaster Frames

Titus mounting frames make installation of grilles, diffusers and other ceiling components in plaster and sheet rock ceilings as simple as inserting them in a standard T-bar type ceiling. For typical applications, the frame has adjustable fastening clips which adapt to a variety of plaster and sheet rock ceiling thicknesses.





ions


K25

#### Sectorizing Baffle

#### SB

Redefine your comfort zone. TM | www.titus-hvac.com

- For special applications, where it is necessary to baffle one or more quadrants of the diffuser inlet to achieve a desired air pattern
- Furnished in multiples of 90° to fit most round neck diffusers
- · Steel, painted black
- Shipped loose for field installation by others.



SB



baffle



See website for Specifications



#### MODEL:

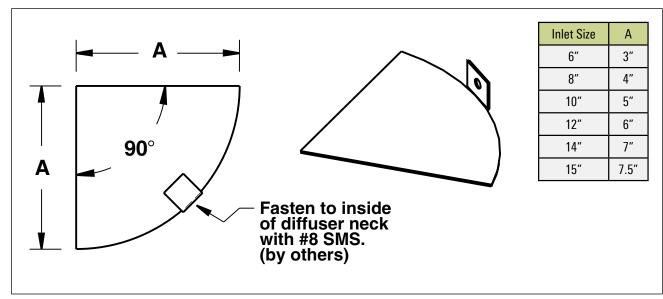
SB

#### FINISH:

Standard Finish - #84 Black

#### **OVERVIEW**

Titus Sectorizing Baffle is designed for special applications, where it is necessary to baffle one or more quadrants of the diffuser inlet to achieve a desired air pattern. Baffles are furnished in multiples of 90 degrees to fit most round neck diffusers.





#### **Duct Accessories**

#### FlexRight

- · FlexRight is a radius forming brace designed to form flexible duct into highly efficient 90° elbows
- · FlexRight improves airflow and saves energy by eliminating kinks and restrictions common to flexible duct installations
- · Great for retrofit applications or new building construction
- · Green product that saves energy by improving airflow
- Made from 100% recycled material (copolymer polypropylene)
- Universal design fits flexible duct sizes: 4" 16"
- UL Listed
- Nylon cable ties supplied by others



**FLEXRIGHT** 





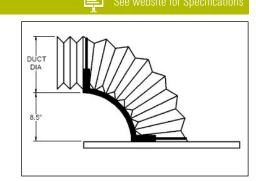
duct accessories energy solutions

#### MODEL:

FlexRight

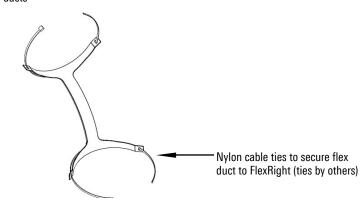
#### **OVERVIEW**

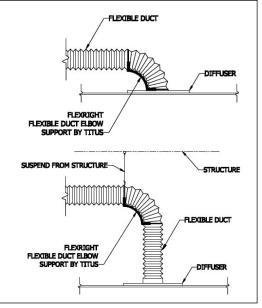
FlexRight is made of 100% recycled materials, is UL listed and saves energy by reducing pressure loss through the duct work. The universal design accommodates all flexible duct sizes and diffuser inlets from 4" to 16". It provides a less expensive alternative to hard duct transitions and is easy to transport and install. With its simple and universal design, FlexRight is a great choice for both new construction and retrofit applications.



#### FlexRight 90° Elbow

Universal-mount, 1 piece, fully adjustable, radius-forming brace to support 4" (102-mm) through 16" (406-mm) diameter flexible air ducts







#### FlexaBoot

- · FlexaBoot is an acoustical return sound boot
- · Designed for ceiling plenum return air applications
- Eliminates sound transfer in open plenum ceilings
- Acoustically tested assembly consists of flex duct, FlexRight, assembly ties & mounting straps
- Available in two flex duct diameters: 10" & 16"
- · Square to round adapters by others



**FLEXABOOT** 



duct access

#### MODEL:

FlexaBoot

#### **OVERVIEW**

The noise criteria (NC) factor for return air outlets is a major concern that is often overlooked in buildings such as medical offices, schools, and executive offices where privacy is vital. Titus offers an acoustical return sound boot that is inexpensive, lightweight, and easy to install. The FlexaBoot assembly consists of a 5'piece of acoustical flex duct, a FlexRight elbow, and all necessary hardware for installation.



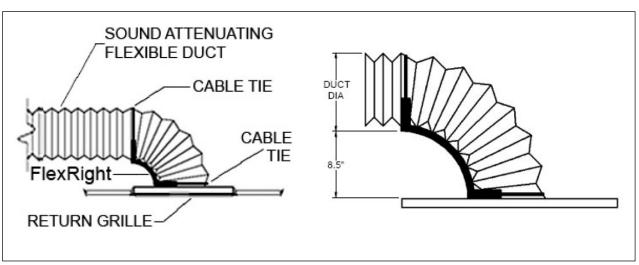
10" Diameter - flexible duct length is 60" 16" Diameter - flexible duct length is 72"

Temperature Range: 0° to 200°F

Rated Velocity: 5000FPM

Maximum Rated Pressure (Negative)
1.0" (for 10" diameter size)
1.2" (for 16" diameter size)

Note: Pressure is in inches of WG










#### **Duct Accessories**

#### **RETURN CANOPY**

- The Return Canopy is an acoustical accessory
- Designed for ceiling plenum return air applications
- · Reduces cross-talk noise between returns in a common plenum space
- Available in popular lay-in module sizes



**RETURN CANOPY** 



#### MODELS:

Return Canopy

#### LAY-IN MODULE SIZES

12 x 12

24 x 12 24 x 24

48 x 24

#### **MATERIAL**

Panel: 20 ga galvanized steel Liner: 1/4" thick fiberglass liner

#### **INSTALLATION**

Install return grille in suspended ceiling grid Install canopy directly on top of return grille

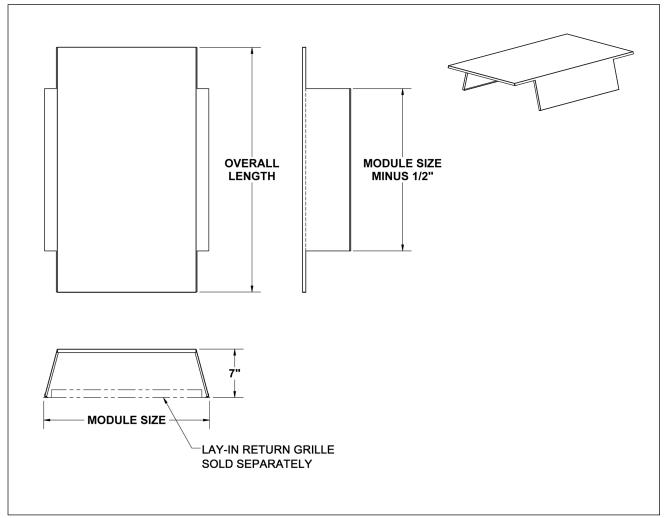



Redefine your comfort zone. ™ | www.titus-hvac.com

## TITUS Redefine your comfort zone. TA

#### **DIMENSIONS**

#### RETURN CANOPY DIMENSIONS



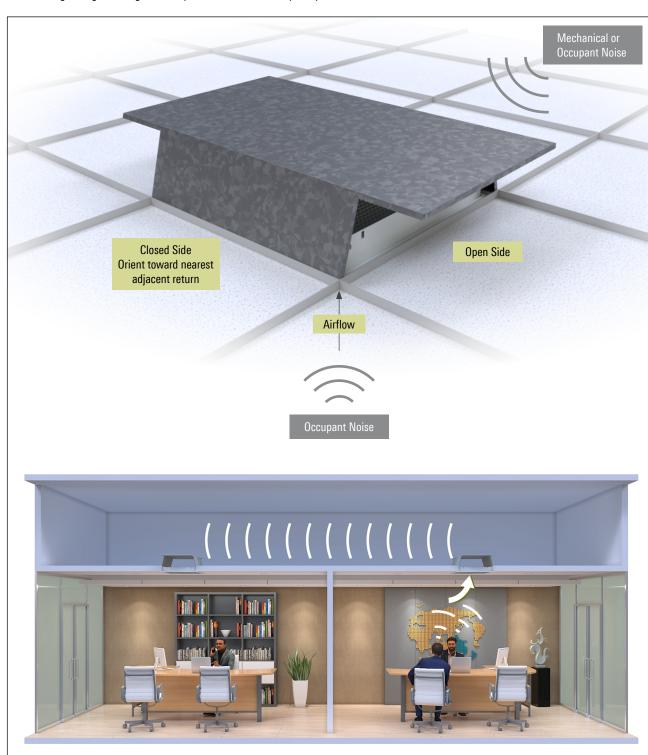


Nominal Module Size	Overall Length
12 x 12	23 1/2"
24 x 12	35 1/2"
24 x 24	35 1/2"
48 x 24	59 1/2"

### TITUS Redefine your comfort zone is

#### RETURN AIR CANOPY

Lightweight and easy to install, this innovatinve product provides an economical solution for return air noise and improved speech privacy. Positioned directly above return grilles, the RCP prevents the transfer of occupant noise into the plenum above and prevents mechanical noise in the plenum from flanking through return grilles, or open vents, into the occupied space below.





#### PERFORMANCE DATA

RECOMMENDED AIR VELOCITY RANGE

Model	Description	Air Velocity Range (fpm)
DCD	Daturn Air Canony	0 E00

#### NOISE REDUCTION (dB)

Model				Octave Band Cente	er Frequencies (Hz	)		
Model	63	125	250	500	1K	2K	4K	8K
RCP	8	9	11	13	20	21	23	24

#### PRESSURE DROP (in w.g.)

١	Model	Face Velocity (fpm)	100	200	300	400	500
	RCP	in w.g.	0.01	0.03	0.08	0.14	0.22

#### **Performance Notes:**

- Noise Reduction is derived from modified testing in accordance with ASTM E477-13 with the specimen located at the opening to the reverberation chamber.
- Velocity based on cross-sectional grille area (W x H)
- Performance data based on a 24" x 24" unit.







Notes





#### **Icons**



contributes toward energy savings by reducing operating costs of air distribution devices

energy solutions



designed for quick access, adjustment and are engineered for the least possible noise, turbulence and air resistence

air balancing



designed to make installation of grilles, diffusers and other ceiling components simple in plaster and sheet rock ceilings

mounting frames



designed for special applications, where it is necessary to baffle one or more quadrants of the diffuser inlet to achieve a desired air pattern

baffle



for use in new construction or retrofit applications as a unique and inexpensive alternative to remedy the hard duct transitions

duct accessories

